

Disclaimer

This Document comprises an institutional update presentation (the "Presentation") which has been prepared by and is the sole responsibility of Shanta Gold Limited (the "Company"). This Presentation does not constitute or form part of an admission document, listing particulars or a prospectus relating to the Company or any offer for sale or solicitation of any offer to buy or subscribe for any securities nor shall it or any part of it form the basis of or be relied on in connection with, or act as any inducement to enter into, any contract or commitment whatsoever or constitute an invitation or inducement to engage in investment activity under section 21 of the UK Financial Services and Markets Act 2000. This presentation does not constitute a recommendation regarding any decision to sell or purchase securities in the Company.

Notwithstanding the above, in the United Kingdom, this Presentation is only being given to persons reasonably believed by the Company to be investment professionals within the meaning of paragraph (5) of Article 19 persons in the business of disseminating information within the meaning of Article 47 of the Financial Services and Markets Act 2000 (Financial Promotion) Order 2005 (SI 2005/1529) or to high net worth companies or unincorporated associations within the meaning of paragraph (2) of Article 49 of the Financial Services and Markets Act 2000 (Financial Promotion) Order 2005 (SI 2005/1529), and the Proposed Offer will only be available to such persons who are also qualified investors within the meaning of section 86(7) FSMA purchasing as principal or in circumstances under section 86(2) FSMA. This Presentation is only being sent to persons to be investment professionals or to persons to whom it may otherwise be lawful to distribute it. If you are not such a person (i) you should not have received this Presentation and (ii) please return this Presentation to the Company's registered office as soon as possible and take no other action. If you are not such a person you may not rely on or act upon matters communicated in this Presentation. By accepting this Presentation the receive this Presentation.

This document has not been approved by an authorised person under Section 21 of the Financial Services and Markets Act 2000 ("FSMA").

This Presentation is not intended to be distributed, or passed on, directly or indirectly, to any other class of person and in any event under no circumstances should persons of any other description rely or act upon the contents of this Presentation. This Presentation and its contents are confidential and must not be distributed or passed on, directly or indirectly, to any other person. This presentation is being supplied to you solely for your information and may not be reproduced, further distributed or published in whole or in part by any other person.

No representation or warranty, express or implied, is made or given by or on behalf of the Company, its advisers or any of their respective parent or subsidiary undertakings or the subsidiary undertakings or any of the directors, officers or employees of any such person as to the accuracy, completeness or fairness of the information or opinions contained in this Presentation and no responsibility or liability is accepted by any person for such information or opinions or for any liability, howsoever arising (directly) from the use of this Presentation or its content or otherwise in connection therewith. No person has been authorised to give any information or make any representations other than those contained in this Presentation and, if given and/or made, such information or representations must not be relied upon as having been so authorised. The contents of this Presentation are not to be construed as legal, financial or tax advice.

The information has not been verified nor independently verified by the Company's advisers and is subject to material updating, revision and further amendment.

The Company has not been, and will not be, registered under the United States Investment Company Act of 1940, as amended, and investors will not be entitled to the benefits of that Act. Neither this Presentation nor any copy of it may be taken or transmitted into the United States of America or its territories or possessions (the "United States"), or distributed, directly or indirectly, in the United States, or to any U.S Person as defined in Regulation S under the Securities Act 1933 as amended, including U.S resident corporations or other entities organised under the laws of the United States or any state there of or non-U.S branches or agencies of such corporations or entities or into Canada, Australia, Japan, or the Republic of Ireland. Neither this Presentation nor any copy of it may be taken or transmitted into or distributed in Canada, Australia, Japan, or the Republic of Ireland, or any other jurisdiction which prohibits the same except in compliance with applicable securities laws. Any failure to comply with this restriction may constitute a violation of United States or other national securities law. Forward-Looking Statements. Information contained in this Presentation may include 'forward-looking statements'. All statements of historical facts included herein, including, without limitation, those regarding the Company's financial position, business strategy, plans and objectives of management for future operations (including development plans and objectives relating to the Company's business) are forward-looking statements.

Such forward-looking statements are based on a number of assumptions regarding the Company's present and future business strategies and the environment in which the Company expects to operate in future. Actual results may vary materially from the results anticipated by these forward-looking statements as a result of a variety of factors. These forward-looking statements speak only as to the date of this Presentation and cannot be relied upon as a guide to future performance. The Company expressly disclaims any obligation or undertaking to disseminate any updates or revisions to any forward-looking statements contained in this Presentation to reflect any changes in its expectations with regard thereto or any change in events, conditions or circumstances on which any statement is based.



Shanta Gold – highlights

► High grade, low cost gold producer generating strong cash flows

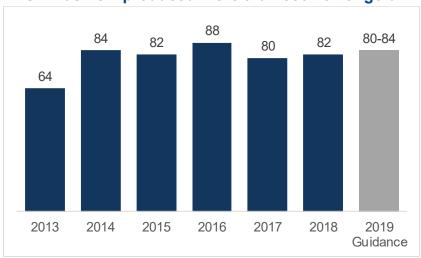
H1 2019 highlights

- Gold production of 42.2k oz at New Luika
- Lowest quartile cash costs of US\$530 /oz
- Lowest quartile AISC¹ of US\$730 /oz
- Cash, and available liquidity of US\$9.3 m
- Gross debt reduced to US\$30.1 m
- Net debt reduced to US\$26.9 m
- Net capital investment of US\$8.0 m
- Adjusted EBITDA² of US\$22.6 m
- Exceptional safety record: LTIFR: 0

2019 guidance reiterated

- Gold production of 80-84k oz at New Luika
- AISC of US\$740-780/oz
- The AISC calculation since Q3 2017 includes the impact of higher royalties (c. US\$40/oz). Development costs at the Bauhinia Creek, Luika and Ilunga underground operations are not included in AISC
- 2. EBITDA is earnings before interest, tax, depreciation and amortisation which has been derived as operating profit exclusive of pre-production revenue, depreciation/depletion of tangible assets and amortisation of intangible assets. Adjusted EBITDA has been derived as EBITDA before non-cash loss on unsettled forward contracts.

NLGM has now produced more than 500k oz of gold



Summary Capitalisation

Enterprise Value	US\$118 m
Net debt ⁴	US\$27 m
Market capitalisation	US\$91 m
Share Price (GBP) ³	9.50p

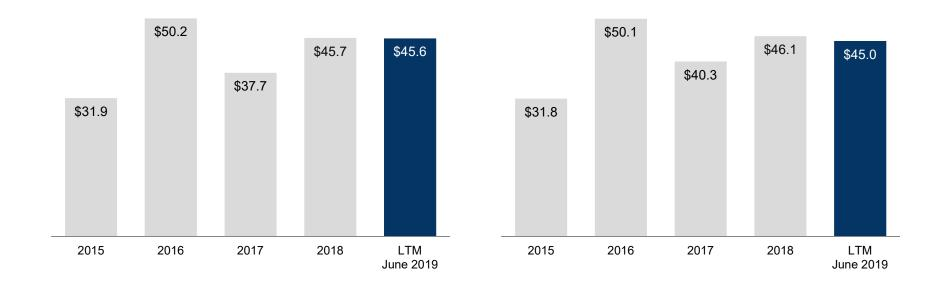
- 3. As of 9 August 2019
- 4. As of 30 June 2019



US\$45 m operating cashflows over the last twelve months

EBITDA (US\$ million)

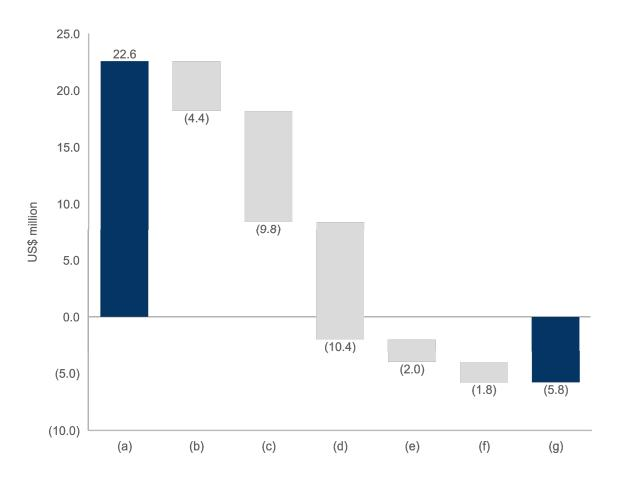
Operating cash inflow before movement in working capital (US\$ million)



Note: LTM refers to Last Twelve Months (July 2018-June 2019), adjusted for non-cash loss on unsettled forward contracts 2015-2018 audited financial results are unadjusted



H1 2019 EBITDA to cash flow bridge



EBITDA to cash flow bridge highlights

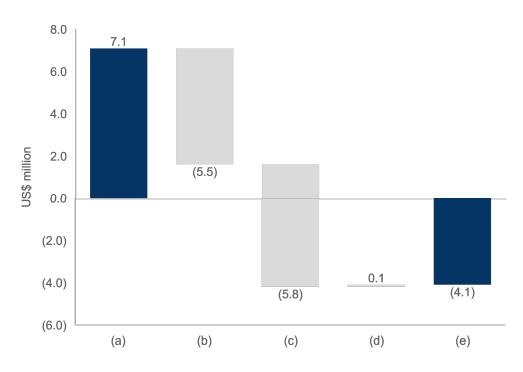
- (a) Adjusted EBITDA1
- (b) Working capital movements
- (c) Capital expenditure²
- (d) Net debt reduction
- (e) Interest paid
- (f) Tax, Other
- (g) Net decrease in cash and cash equivalents

- 1. EBITDA is earnings before interest, tax, depreciation and amortisation which has been derived as operating profit exclusive of pre-production revenue, depreciation/depletion of tangible assets and amortisation of intangible assets. Adjusted EBITDA has been derived as EBITDA before non-cash loss on unsettled forward contracts.
- 2. Capital expenditure has been represented on a gross basis, taking into account a normalised margin on pre-production ore for EBITDA calculation purposes.



H1 2019 accounting loss driven by non-cash items

(Loss)/Profit before tax – H1 2019 vs. H1 2018



- (a) Profit before tax (H1 2018)
- (b) Comparable increase in depreciation expense
- (c) Swing in non-cash unrealised loss on forward gold sales
- (d) Other
- (e) Loss before tax (H1 2019)

SHANTA GOLD

Depreciation expense

- New Luika's depreciable asset base is growing, driven by underground mine development.
- Significant portion is being depreciated over a depleting reserve profile, which the Company is looking to expand through exploration drilling.
- Depleting reserve profile increases rate of depreciation charged on the assets depreciated on a unit of production basis.

Non-cash unrealised loss on forward gold sales

- Forward sales for 45,000 oz entered into in late 2018 to protect cashflow in advance of contractual debt repayments through to June 2020.
- Settlement of these forward sales has been deferred to maximise exposure to H1 2019 upturn in gold spot price.
- Unrealised loss recognised on these forward sales over H2 2018 and H1 2019 reflects the differential between the H1 2019 closing gold spot price and the average forward sale price on ounces sold forward.

Balance sheet repair: 41% decrease in Net Debt since Q3 2017

Net debt (US\$ million)



H1 2019 highlights

- Unrestricted cash balance of US\$3.1 million at 30 June 2019
- Total liquidity of US\$9.3 million, including bullion available for sale
- Deleveraging despite US\$7.9 million spent on Ilunga, increase in ROM stockpile, and US\$9.5 million increase in VAT receivable since Q3 2017
- Gross debt at US\$30.1 m, the lowest in over 6 years

