

Q3 2021 PRODUCTION & OPERATIONAL UPDATE



21 October 2021



Disclaimer

This Document comprises an institutional update presentation (the "Presentation") which has been prepared by and is the sole responsibility of Shanta Gold Limited (the "Company").

This Presentation does not constitute or form part of an admission document, listing particulars or a prospectus relating to the Company or any offer for sale or solicitation of any offer to buy or subscribe for any securities nor shall it or any part of it form the basis of or be relied on in connection with, or act as any inducement to enter into, any contract or commitment whatsoever or constitute an invitation or inducement to engage in investment activity under section 21 of the UK Financial Services and Markets Act 2000. This presentation does not constitute a recommendation regarding any decision to sell or purchase securities in the Company.

Notwithstanding the above, in the United Kingdom, this Presentation is only being given to persons reasonably believed by the Company to be investment professionals within the meaning of paragraph (5) of Article 19 persons in the business of disseminating information within the meaning of paragraph (2) of Article 47 of the Financial Services and Markets Act 2000 (Financial Promotion) Order 2005 (5) 2005/1529), and the Proposed Offer will only be available to such persons who are also qualified investors within the meaning of service asonal services and Markets Act 2000 (Financial Promotion) Order 2005 (5) 2005/1529), and the Proposed Offer will only be available to such persons who are also qualified investors within the meaning of service asonaly believed by the Company to be investment professionals or to persons to whom it may otherwise be lawful to distribute it. If you are not such a person (1) you should not have received this Presentation and (ii) please return this Presentation to the Company's registered office as soon as possible and take no other action. If you are not such a person you may not rely on or act upon matters communicated in this Presentation. By accepting this Presentation the receivents and warrants that they are a person within the above description of persons entitled to receive this Presentation.

This document has not been approved by an authorised person under Section 21 of the Financial Services and Markets Act 2000 ("FSMA").

This Presentation is not intended to be distributed, or passed on, directly or indirectly, to any other class of person and in any event under no circumstances should persons of any other description rely or act upon the contents of this Presentation. This Presentation and its contents are confidential and must not be distributed or passed on, directly or indirectly, to any other person. This presentation is being supplied to you solely for your information and may not be reproduced, further distributed or published in whole or in part by any other person.

No representation or warranty, express or implied, is made or given by or on behalf of the Company, its advisers or any of their respective parent or subsidiary undertakings or the subsidiary undertakings or the subsidiary undertakings or any such parent undertakings or any of the directors, officers or employees of any such person as to the accuracy, completeness or fairness of the information or opinions contained in this Presentation and no responsibility or liability is accepted by any person for such information or opinions or for any liability, howsoever arising (directly or indirectly) from the use of this Presentation or its content or otherwise in connection therewith. No person has been authorised to give any information or make any representations other than those contained in this Presentation and, if given and/or made, such information or representations must not be relied upon as having been so authorised. The contents of this Presentation are not to be construed as legal, financial or tax advice.

The information has not been verified nor independently verified by the Company's advisers and is subject to material updating, revision and further amendment.

The Company has not been, and will not be, registered under the United States Investment Company Act of 1940, as amended, and investors will not be entitled to the benefits of that Act. Neither this Presentation nor any copy of it may be taken or transmitted into the United States of America or its territories or possessions (the "United States"), or distributed, directly or indirectly, in the United States, or to any U.S Person as defined in Regulation S under the Securities Act 1933 as amended, including U.S resident corporations or other entities or jans durited the laws of the United States or any state there of or non-U.S branches or agencies of such corporations or entities or into Canada, Australia, Japan, or the Republic of Ireland. Neither this Presentation nor any copy of it may be taken or transmitted into or distributed in Canada, Australia, Japan, or the Republic of Ireland. Neither this Presentation nor any copy of it may be taken or transmitted into or distributed in Canada, Australia, Japan, or the Republic of Ireland, or any other jurisdiction which prohibits the same except in compliance with applicable securities laws. Any failure to comply with this restriction may constitute a violation of United States or other national securities law. Forward-Looking Statements. Information contained in this Presentation may include 'forward-Looking statements'. All statements of historical facts included herein, including, without limitation, those regarding the Company's financial position, business strategy, plans and objectives of management for future operations (including development plans and objectives relating to the Company's business) are forward-Looking statements.

Such forward-looking statements are based on a number of assumptions regarding the Company's present and future business strategies and the environment in which the Company expects to operate in future. Actual results may vary materially from the results anticipated by these forward-looking statements as a result of a variety of factors. These forward-looking statements speak only as to the date of this Presentation and cannot be relied upon as a guide to future performance. The Company expressly disclaims any obligation or undertaking to disseminate any updates or revisions to any forward-looking statements contained in this Presentation to reflect any changes in its expectations with regard thereto or any change in events, conditions or circumstances on which any statement is based.

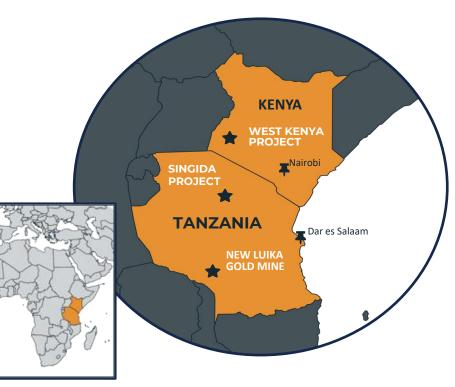


SHANTA GOLD SNAPSHOT

East-Africa focused portfolio with attractive valuation

Summary Capitalisation ¹	
Share Price (18-Oct-21)	13.8p
Market Capitalisation	US\$199 m
Net Cash ²	US\$20 m
Enterprise Value	US\$179 m
Dividend yield	1.4%

Top Shareholders ²				
Odey	11.6%			
Insiders	6.5%			
Sustainable Capital	6.0%			
River & Mercantile	5.7%			
Fidelity	5.0%			
Cannacord	4.8%			
BlackRock	3.9%			



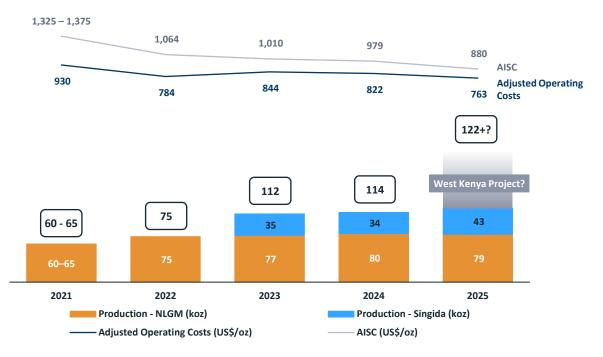
2 As of 30 September 2021



SHANTA GOLD FIVE-YEAR PLAN SUMMARY

Annual gold production set to rapidly grow

Forecast gold production and costs^{1,2}



499 koz

Group-wide 5-year gold production forecast from Tanzanian assets

116 koz p.a.

Average gold production during 2023 – 2025 from Tanzanian assets

Q3 2021 PRODUCTION & OPERATIONAL UPDATE

1. NLGM – New Luika Gold Mine, Singida - Singida Gold Mine, WKP – West Kenya Project

2. The 5-year plan is a 60-month plan from H2 2021 to H1 2026, whereas this graph denotes the next 5 calendar years

3. AISC includes corporate overheads and development costs and has been calculated in accordance with the World Gold Council definition assuming royalties payable at a spot price of US\$1,700/oz



Q3 2021 OPERATIONAL AND FINANCIAL HIGHLIGHTS

Portfolio of assets making strong contributions to Shanta's growth prospects supported by a very healthy balance sheet

	_	_
	-	-
- 4	-1	-
	-	_

Gold production 14,194 oz (Q2 2021: 14,201 oz)



Ŧ

Safety record Zero LTI's since December 2017 Singida NPV_{8%} US\$56 m, IRR 49 % Construction underway

Low debt

<u>\$</u>


Gross debt remains low at US\$1.6 m



Global workforce > 99% Tanzanian

Available liquidity¹

US\$27.5 m (Q2 2021: US\$28.0 m)



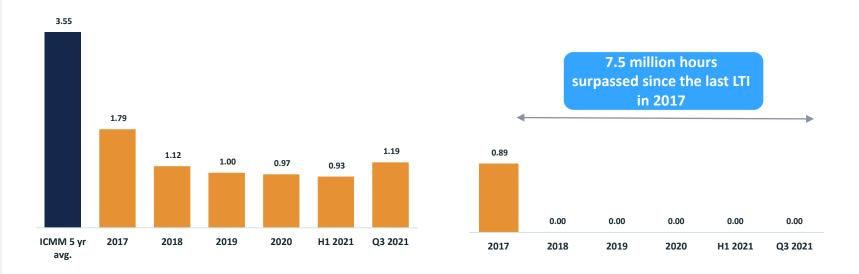


OUTSTANDING SAFETY RECORD AT NLGM

Shanta continues to operate as one of the safest gold mining employers

TRIFR RATE (TOTAL RECORDABLE INJURY FREQUENCY RATE)^{1,2}

LTIFR RATE (LOST TIME INJURY FREQUENCY RATE)¹



Rates are per 1 million hours worked

 The International Council on Metals & Mining's ("ICMM") members comprise 27 of the largest global metals & mining companies



QUARTERLY PRODUCTION STATISTICS

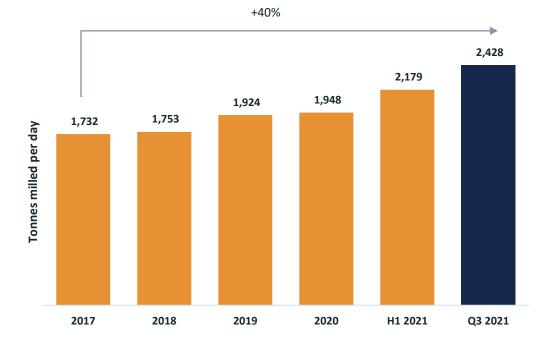
Plant upgrades increased daily throughput to over 2,400 tonnes per day in 2021

Metric	Q3 2021	Q2 2021	Q1 2021	FY 2020	Q4 2020	Q3 2020	Q2 2020	Q1 2020	FY 2019
Tonnes ore mined (OP+UG)	213,420	223,083	132,780	688,262	200,550	195,183	141,687	150,842	603,373
Tonnes ore milled	223,338	200,511	191,767	712,945	181,425	181,036	176,415	174,069	702,336
Tonnes milled per day	2,428	2,203	2,131	1,948	1,972	1,968	1,939	1,913	1,924
Grade (g/t)	2.23	2.49	2.67	4.03	3.91	3.84	4.36	4.03	4.19
Recovery (%)	88.6	88.6	89.1	89.7	90.4	89.3	89.7	89.1	89.4
Gold production (ounces)	14,194	14,201	14,641	82,978	20,622	19,973	22,216	20,167	84,506
Gold sales (ounces)	12,001	16,828	15,149	83,228	19,018	20,192	23,932	20,086	80,758
Realised gold price (US\$ /oz)	1,790	1,812	1,801	1,495	1,396	1,524	1,633	1,414	1,378



PROCESS PLANT EXPANSION AT NEW LUIKA GOLD MINE

40% increase in daily throughput during Q3 2021 compared with 2017 daily average throughput



- Plant throughput optimised during 2017-2020
- Addition of Mill #3 in Q1 2021
- Current throughput averaging 2,428 tonnes per day (Q3 2021) with the plant exceeding targeted throughput of 2,300



WEST KENYA MINERAL RESOURCE UPDATE (16 SEP 2021)

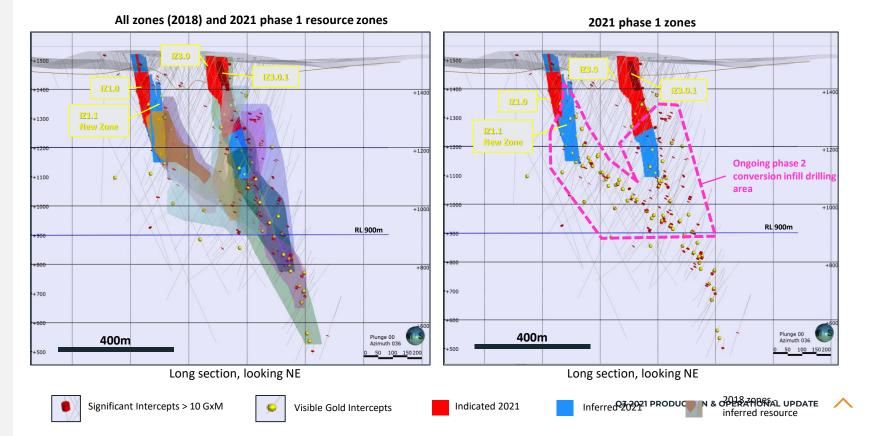
Highlights:

- 82,700 ounces ("oz") grading 10.62 g/t converted to Indicated Resources at Isulu
 - Implied resource conversion ratio of approximately 130%, from Inferred
- 34,900 oz grading 3.92 g/t converted to Indicated Resources at Bushiangala
 - Implied resource conversion ratio of approximately 110%, from Inferred
- 117,600 oz grading 7.04 g/t converted to Indicated in total at a conversion rate of over 100%, following Phase 1 drilling of 9,383 metres through to 30 June 2021
- Approximately 994,000 oz of Inferred Resources is being targeted during Phase 2 and 3 drilling for potential conversion to Indicated category
- Recent drilling results yielded numerous high-grade intervals, suggesting the presence of high-grade shoots on all levels; the capping levels were assigned using log probability plots
- 38 unassigned significant intersections at Bushiangala yet to be included in the resource
- Mineral Resource Model independently verified and Resource estimated by Adiuvare GE (Cath Pitman P. Geo) and is compliant with NI 43-101 reporting standards.



ISULU 2021 PHASE 1 RESOURCE MODEL IN RELATION TO ALL 2018 MODELLED ZONES

The resource model is holding well against original 2018 inferred resource estimate



WWW.SHANTAGOLD.COM



WEST KENYA PROJECT DELIVERED "... ONE OF THE BEST DRILL RESULTS THIS YEAR, GLOBALLY..." – Liberum research

Figure 1: Top exploration drill results reported on the TSX and ASX YTD (above 1000 AuEq m/t) + Shanta Gold results

Pretium ResourcesCanada8473Shanta GoldKenya2825Wesdome Gold MinesCanada2507Filo MiningCanada2533New Found GoldCanada2258Wesdome Gold MinesCanada2109Aston MineralsCanada2035Osisko MiningCanada1929Serabi GoldBrazil1846Osisko MiningCanada1740New Found GoldCanada1728Filo MiningArgentina1540OreanGoldAustralia1391Shanta GoldKenya1317Osisko MiningCanada1292Argonaut GoldMexico1211Kirkland LakeCanada1139Osisko MiningCanada1139Osisko MiningCanada1139Osisko MiningCanada1139Osisko MiningCanada1139Osisko MiningCanada1139Osisko MiningCanada1139Osisko MiningCanada1139Osisko MiningCanada1134Prime Mining CorpMexico1086Talon Metals CorpUSA1061Ero CopperBrazil1033SolarisEcuador1012Freegold VenturesUSA1000		Country	AuEq m/t	
Wesdome Gold MinesCanada2607Filo MiningCanada2533New Found GoldCanada2258Wesdome Gold MinesCanada2109Aston MineralsCanada2035Osisko MiningCanada1929Serabi GoldBrazil1846Osisko MiningCanada1740New Found GoldCanada1728Filo MiningArgentina1540Pretium ResourcesCanada1518OceanGoldAustralia1391Shanta GoldKenya1317Osisko MiningCanada1292Argonaut GoldMexico1211Kirkland LakeCanada1139Osisko MiningCanada1139Osisko MiningCanada1139Osisko MiningCanada1139Shanta GoldMexico1086Talon Metals CorpUSA1051Ero CopperBrazil1033SolarisEcuador1012	Pretium Resources	Canada	8473	_
File MiningCanada2533New Found GoldCanada2258Wesdome Gold MinesCanada2109Aston MineralsCanada2035Osisko MiningCanada1929Serabi GoldBrazil1846Osisko MiningCanada1740New Found GoldCanada1728Filo MiningCanada1518OceanGoldCanada1518OceanGoldKenya1317Osisko MiningCanada1292Argonaut GoldKenya1317Osisko MiningCanada1139Shanta GoldMexico1211Kirkland LakeCanada1139Osisko MiningCanada1139Osisko MiningCanada1139Osisko MiningCanada1131Fried Mining CorpMexico1086Talon Metals CorpUSA1051Ero CopperBrazil1033SolarisEcuador1012	Shanta Gold	Kenya	2825]◀
New Found GoldCanada2258Wesdome Gold MinesCanada2109Aston MineralsCanada2035Osisko MiningCanada1929Serabi GoldBrazil1846Osisko MiningCanada1740New Found GoldCanada1728Filo MiningArgentina1540Pretium ResourcesCanada1518OceanGoldAustralia1391Shanta GoldKenya1317Osisko MiningCanada1292Argonaut GoldMexico1211Kirkland LakeCanada1179Osisko MiningCanada1139Osisko MiningCanada1134Prime Mining CorpMexico1086Talon Metals CorpUSA1051Ero CopperBrazil1033SolarisEcuador1012	Wesdome Gold Mines	Canada	2607	
Westome Gold MinesCanada2109Aston MineralsCanada2035Osisko MiningCanada1929Serabi GoldBrazil1846Osisko MiningCanada1740New Found GoldCanada1728Filo MiningArgentina1540Pretium ResourcesCanada1518OceanGoldAustralia1391Shanta GoldKenya1317Osisko MiningCanada1292Argonaut GoldMexico1211Kirkland LakeCanada1139Osisko MiningCanada1139Osisko MiningCanada1139Osisko MiningCanada1139Nighthawk GoldCanada1139Osisko MiningCanada1134Prime Mining CorpMexico1086Talon Metals CorpUSA1051Ero CopperBrazil1033SolarisEcuador1012	Filo Mining	Canada	2533	
Aston MineralsCanada2035Osisko MiningCanada1929Serabi GoldBrazil1846Osisko MiningCanada1740New Found GoldCanada1728Filo MiningArgentina1540Pretium ResourcesCanada1518OceanGoldKenya1317Osisko MiningCanada1292Argonaut GoldMexico1211Kirkland LakeCanada1179Nighthawk GoldCanada1139Osisko MiningCanada1139Osisko MiningCanada1139Sisko MiningCanada1139Osisko MiningCanada1139Indicate CorpMexico1086Talon Metals CorpUSA1051Ero CopperBrazil1033SolarisEcuador1012	New Found Gold	Canada	2258	
Osisko MiningCanada1929Serabi GoldBrazil1846Osisko MiningCanada1740New Found GoldCanada1728Filo MiningArgentina1540Pretium ResourcesCanada1518OceanGoldAustralia1391Shanta GoldKenya1317Osisko MiningCanada1292Argonaut GoldMexico1211Kirkland LakeCanada1179Nighthawk GoldCanada1139Osisko MiningCanada1134Prime Mining CorpMexico1086Talon Metals CorpUSA1051Ero CopperBrazil1033SolarisEcuador1012	Wesdome Gold Mines	Canada	2109	
Serabi GoldBrazil1846Osisko MiningCanada1740New Found GoldCanada1728Filo MiningArgentina1540Pretium ResourcesCanada1518OceanGoldAustralia1391Shanta GoldKenya1317Osisko MiningCanada1292Argonaut GoldMexico1211Kirkland LakeCanada1179Nighthawk GoldCanada1139Osisko MiningCanada1139Osisko MiningCanada1139Sisko MiningCanada1139Osisko MiningCanada1139Osisko MiningCanada1139Osisko MiningCanada1131Frime Mining CorpMexico1086Talon Metals CorpUSA1051Ero CopperBrazil1033SolarisEcuador1012	Aston Minerals	Canada	2035	
Osisko MiningCanada1740New Found GoldCanada1728Filo MiningArgentina1540Pretium ResourcesCanada1518OceanGoldAustralia1391Shanta GoldKenya1317Osisko MiningCanada1292Argonaut GoldMexico1211Kirkland LakeCanada1179Nighthawk GoldCanada1139Osisko MiningCanada1134Prime Mining CorpMexico1086Talon Metals CorpUSA1051Ero CopperBrazil1033SolarisEcuador1012	Osisko Mining	Canada	1929	
New Found GoldCanada1718New Found GoldCanada1728Filo MiningArgentina1540Pretium ResourcesCanada1518OceanGoldAustralia1391Shanta GoldKenya1317Osisko MiningCanada1292Argonaut GoldMexico1211Kirkland LakeCanada1179Nighthawk GoldCanada1139Osisko MiningCanada1134Prime Mining CorpMexico1086Talon Metals CorpUSA1051Ero CopperBrazil1033SolarisEcuador1012	Serabi Gold	Brazil	1846	
Filo MiningArgentina1540Pretium ResourcesCanada1518OceanGoldAustralia1391Shanta GoldKenya1317Osisko MiningCanada1292Argonaut GoldMexico1211Kirkland LakeCanada1179Nighthawk GoldCanada1139Osisko MiningCanada1139Osisko MiningCanada1179Nighthawk GoldCanada1139Osisko MiningCanada1134Prime Mining CorpMexico1086Talon Metals CorpUSA1051Ero CopperBrazil1033SolarisEcuador1012	Osisko Mining	Canada	1740	
Pretium ResourcesCanada1518OceanGoldAustralia1391Shanta GoldKenya1317Osisko MiningCanada1292Argonaut GoldMexico1211Kirkland LakeCanada1179Nighthawk GoldCanada1139Osisko MiningCanada1139Osisko MiningCanada1139In InformationMexico1086Talon Metals CorpUSA1051Ero CopperBrazil1033SolarisEcuador1012	New Found Gold	Canada	1728	
OceanGoldAustralia1391Shanta GoldKenya1317Osisko MiningCanada1292Argonaut GoldMexico1211Kirkland LakeCanada1179Nighthawk GoldCanada1139Osisko MiningCanada1139Osisko MiningCanada1134Prime Mining CorpMexico1086Talon Metals CorpUSA1051Ero CopperBrazil1033SolarisEcuador1012	Filo Mining	Argentina	1540	
Shanta GoldKenya1317Osisko MiningCanada1292Argonaut GoldMexico1211Kirkland LakeCanada1179Nighthawk GoldCanada1139Osisko MiningCanada1134Prime Mining CorpMexico1086Talon Metals CorpUSA1051Ero CopperBrazil1033SolarisEcuador1012	Pretium Resources	Canada	1518	
Osisko MiningCanada1292Argonaut GoldMexico1211Kirkland LakeCanada1179Nighthawk GoldCanada1139Osisko MiningCanada1134Prime Mining CorpMexico1086Talon Metals CorpUSA1051Ero CopperBrazil1033SolarisEcuador1012	OceanGold	Australia	1391	_
Argonaut GoldMexico1211Kirkland LakeCanada1179Nighthawk GoldCanada1139Osisko MiningCanada1134Prime Mining CorpMexico1086Talon Metals CorpUSA1051Ero CopperBrazil1033SolarisEcuador1012	Shanta Gold	Kenya	1317	
Kirkland LakeCanada1179Nighthawk GoldCanada1139Osisko MiningCanada1134Prime Mining CorpMexico1086Talon Metals CorpUSA1051Ero CopperBrazil1033SolarisEcuador1012	Osisko Mining	Canada	1292	
Nighthawk GoldCanada1139Osisko MiningCanada1134Prime Mining CorpMexico1086Talon Metals CorpUSA1051Ero CopperBrazil1033SolarisEcuador1012	Argonaut Gold	Mexico	1211	
Osisko MiningCanada1134Prime Mining CorpMexico1086Talon Metals CorpUSA1051Ero CopperBrazil1033SolarisEcuador1012	Kirkland Lake	Canada	1179	
Prime Mining CorpMexico1086Talon Metals CorpUSA1051Ero CopperBrazil1033SolarisEcuador1012	Nighthawk Gold	Canada	1139	
Talon Metals CorpUSA1051Ero CopperBrazil1033SolarisEcuador1012	Osisko Mining	Canada	1134	
Ero CopperBrazil1033SolarisEcuador1012	Prime Mining Corp	Mexico	1086	
Solaris Ecuador 1012	Talon Metals Corp	USA	1051	
Solaris Ecuador 1012	Ero Copper	Brazil	1033	
Freegold Ventures USA 1000		Ecuador	1012	
	Freegold Ventures	USA	1000	

4.0 meters grading 706.3 g/t (announced August 2021)

6.0 meters grading 219.5 g/t

(announced May 2021)

Source: Opaxe Index - company tweets out top 3 weekly results from TSX and ASX listed companies



WEST KENYA – SPECTACULAR VISIBLE GOLD REPORTED IN MULTIPLE INTERCEPTS ACROSS THE ENTIRE ISULU AND BUSHIANGALA DEPOSITS, FOR OVER 200 METERS OF VERTICAL EXTENT FOR BUISHANGALA AND OVER 700 METERS FOR ISULU



NAL UPDATE 🛛 🦯



SINGIDA – CONSTRUCTION PROGRESS UPDATE

Mine construction remains on track with first gold production scheduled for early 2023

Pre-stripping began in July 2021 Manufacturing of the ball mill underway

First blast at Gold Tree deposit completed on October 15th



Example ongoing workstreams with % completion rates:

Workstream	% Completed	Commentary		
Bush Clearance	100	Overall Bush clearing completed, topsoil removal 70% awaiting TSF conditional permit		
TSF Design	100	TSF design completed, submitted to authority for approval		
Crushing Circuit	70	Manufacturing 100% completed , Shipping of Equipment started, delivery on site December 2021, civil works at site started		
Bulk Water Supply	60	Trench excavations completed, 10KM pipe installation completed, WTP manufacturing started, Water Tanks received in Dar Es Salaam in transit to site		





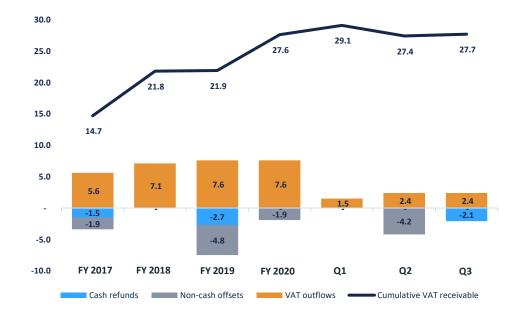


VAT RECEIVABLE IN TANZANIA

All VAT paid in 2021 has been refunded or offset

Ongoing discussions with TRA around historical VAT Receivable of US\$23 million





Comments

- Shanta has offset all of its approved VAT refunds. Remaining VAT refunds remain subject to an audit by the TRA, prior to being available for offsets
- Engagement with the Government of Tanzania is ongoing
- \$4.2m of non-cash offsets and \$2.1 of cash refunds received so far in 2021

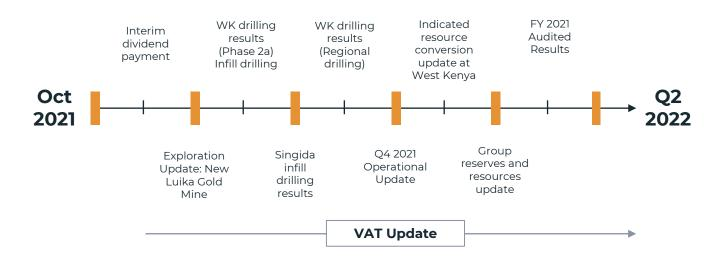
 2017-2020 figures per audited annual financial statements, Q1-Q3 2021 figures per unaudited quarterly results

WWW.SHANTAGOLD.COM



VALUE CATALYSTS

Major share price catalysts are expected over the coming months



Q3 2021 PRODUCTION & OPERATIONAL UPDATE





 \wedge

EMAIL Investors: investorrelations@shantagoldltd.com Employment: jobs@shantagold.com General enquiries: info@shantagold.com

TANZANIA REGISTERED OFFICE

Address

Shanta Mining Co. Ltd 202, 2nd Floor, Renaissance Plaza, Plot No. 498, Haile Selassie Road, Masaki P.O. Box 79408 Dar es Salaam Tanzania

Contact numbers

Tel: +255 22 2925148-50 Fax: +255 22 2925151 Email: mining@shantagold.com www.shantagold.com

GUERNSEY REGISTERED OFFICE

Registered Address 11 New Street St Peter Port Guernsey GY1 2PF

Mailing Address

PO Box 91 11 New Street St Peter Port Guernsey GY1 3EG

Contact numbers Tel: +44 (0) 1481 732 153 Fax: +44 (0) 1481 712 167

CONTACT US

17

