Shanta Gold Operations Update

3 September 2018



Disclaimer

This Document comprises an institutional update presentation (the "Presentation") which has been prepared by and is the sole responsibility of Shanta Gold Limited (the "Company"). This Presentation does not constitute or form part of an admission document, listing particulars or a prospectus relating to the Company or any offer for sale or solicitation of any offer to buy or subscribe for any securities nor shall it or any part of it form the basis of or be relied on in connection with, or act as any inducement to enter into, any contract or commitment whatsoever or constitute an invitation or inducement to engage in investment activity under section 21 of the UK Financial Services and Markets Act 2000. This presentation does not constitute a recommendation regarding any decision to sell or purchase securities in the Company.

Notwithstanding the above, in the United Kingdom, this Presentation is only being given to persons reasonably believed by the Company to be investment professionals within the meaning of paragraph (5) of Article 19 persons in the business of disseminating information within the meaning of Article 47 of the Financial Services and Markets Act 2000 (Financial Promotion) Order 2005 (SI 2005/1529) or to high net worth companies or unincorporated associations within the meaning of paragraph (2) of Article 49 of the Financial Services and Markets Act 2000 (Financial Promotion) Order 2005 (SI 2005/1529), and the Proposed Offer will only be available to such persons who are also qualified investors within the meaning of section 86(7) FSMA purchasing as principal or in circumstances under section 86(2) FSMA. This Presentation is only being sent to persons reasonably believed by the Company to be investment professionals or to persons to whom it may otherwise be lawful to distribute it. If you are not such a person (i) you should not have received this Presentation and (ii) please return this Presentation to the Company's registered office as soon as possible and take no other action. If you are not such a person you may not rely on or act upon matters communicated in this Presentation. By accepting this Presentation the recipient represents and warrants that they are a person who falls within the above description of persons entitled to receive this Presentation.

This document has not been approved by an authorised person under Section 21 of the Financial Services and Markets Act 2000 ("FSMA").

This Presentation is not intended to be distributed, or passed on, directly or indirectly, to any other class of person and in any event under no circumstances should persons of any other description rely or act upon the contents of this Presentation. This Presentation and its contents are confidential and must not be distributed or passed on, directly or indirectly, to any other person. This presentation is being supplied to you solely for your information and may not be reproduced, further distributed or published in whole or in part by any other person.

No representation or warranty, express or implied, is made or given by or on behalf of the Company, its advisers or any of their respective parent or subsidiary undertakings or the subsidiary undertakings of any such parent undertakings or any of the directors, officers or employees of any such person as to the accuracy, completeness or fairness of the information or opinions contained in this Presentation and no responsibility or liability is accepted by any person for such information or opinions or for any liability, howsoever arising (directly or indirectly) from the use of this Presentation or its content or otherwise in connection therewith. No person has been authorised to give any information or make any representations other than those construed as legal, financial or tax advice.

The information has not been verified nor independently verified by the Company's advisers and is subject to material updating, revision and further amendment.

The Company has not been, and will not be, registered under the United States Investment Company Act of 1940, as amended, and investors will not be entitled to the benefits of that Act. Neither this Presentation nor any copy of it may be taken or transmitted into the United States of America or its territories or possessions (the "United States"), or distributed, directly or indirectly, in the United States, or to any U.S Person as defined in Regulation S under the Securities Act 1933 as amended, including U.S resident corporations or other entities organised under the laws of the United States or any state there of or non-U.S branches or agencies of such corporations or entities or into Canada, Australia, Japan, or the Republic of Ireland. Neither this Presentation nor any copy of it may be taken or transmitted into or distributed in Canada, Australia, Japan, or the Republic of Ireland. Neither this Presentation nor any copy of it may be taken or transmitted into a distributed in Canada, Australia, Japan, or the Republic of Ireland. Neither this Presentation nor any copy of it may be taken or transmitted into arrow other jurisdiction which prohibits the same except in compliance with applicable securities laws. Any failure to comply with this restriction may constitute a violation of United States or other national securities law. Forward-Looking Statements. Information contained in this Presentation may include 'forward-looking statements'. All statements of historical facts included herein, including, without limitation, those regarding the Company's financial position, business strategy, plans and objectives of management for future operations (including development plans and objectives relating to the Company's business) are forward-looking statements.

Such forward-looking statements are based on a number of assumptions regarding the Company's present and future business strategies and the environment in which the Company expects to operate in future. Actual results may vary materially from the results anticipated by these forward-looking statements as a result of a variety of factors. These forward-looking statements speak only as to the date of this Presentation and cannot be relied upon as a guide to future performance. The Company expressly disclaims any obligation or undertaking to disseminate any updates or revisions to any forward-looking statements contained in this Presentation to reflect any changes in its expectations with regard thereto or any change in events, conditions or circumstances on which any statement is based.



Shanta Gold – Operations update

Exploration strategy to replace reserves including from the conversion of existing resources

Highlights

- Ilunga underground decline development commenced, 3 months ahead of schedule. First ore expected in mid-2019
- Exploration drilling from underground, targeting at a minimum the replacement of reserves on an ongoing basis
- Singida phase two exploration begins in September, detailed project economics to be announced in Q4
- US\$1 m additional net saving expected from January 2019 following agreement to owner-operate Shanta's HFO power plant at NLGM
- 3rd pre-leach tank commissioning to start 12th September, targeting a 1.5-2% increase in recoveries to around 93%
- Further deleveraging expected in H2
- VAT receivable of \$19 m which, if reimbursed and resolved going forward, Shanta could expect to be net cash after June 2019





Shanta Gold – Highlights

High grade, low cost gold producer generating strong cash flows

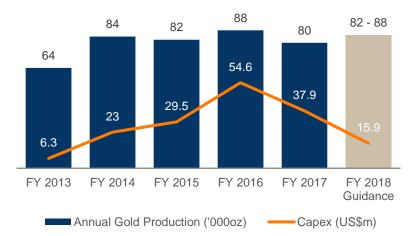
H1 2018 highlights

- Gold production of 38.2k oz at New Luika
- Tier 1 cash costs of US\$549 /oz
- Tier 1 AISC of US\$757 /oz
- Cash balance of US\$8.9 m and net debt of US\$38.1 m at Jun'18
- Capex of US\$7.8m
- Net profit after tax: US\$7.1 m
- EBITDA: US\$23.0 m
- Exceptional safety record: LTIFR: 0, TRIFR: 1.13

2018 guidance

- Gold production of 82–88k oz at New Luika
- AISC of US\$680-730/oz

6th year of steady gold production



Summary Capitalisation

Enterprise Value	US\$91 m
Net debt ²	US\$38 m
Market capitalisation	US\$53 m
Share Price (GBP) 1	5.3p

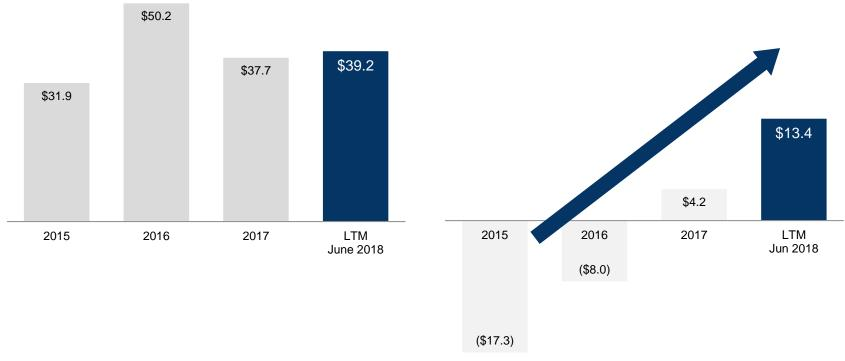
- 1. As of 31 August 2018
- 2. As of 30 June 2018
- 3. The AISC calculation since Q3 2017 includes the impact of higher royalties (c. US\$40/oz). Development costs at the Bauhinia Creek and Luika underground operations are not included in AISC



US\$13.4m Profit After Tax over the Last Twelve Months

EBITDA (US\$ million)

Profit/(Loss) after Taxation (US\$ million)

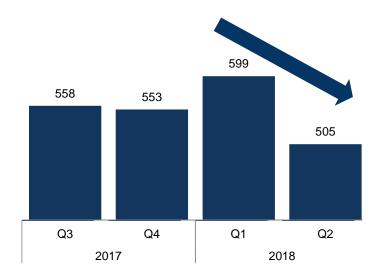


Note: LTM refers to Last Twelve Months (July 2017-June 2018) 2015-2017 audited financial results

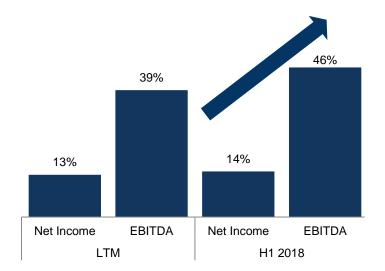


Low cost, high margin gold producer

Quarter on Quarter Cash Costs (US\$ /oz)



Profitability margin (%)



Note: LTM refers to Last Twelve Months (July 2017-June 2018)



Ilunga development is now underway

Ilunga will shortly be the third active source of high grade underground ore feed from NLGM

llunga highlights

- Located 3.5 km from the NLGM processing plant
- Probable reserve: 660,500 tonnes at 5.56 g/t for 118,000 oz contained
- Underground development now underway
 - brought forward by 12 months reflecting compelling business case
- First ore expected by mid-2019
- Estimated up to 25,000 tonnes per month of ore feed
- 100% owner-managed team sharing expertise and equipment, while ensuring development costs are tightly controlled
- Very low capital intensity (US\$75 /oz pre-production) and high return on investment
 - pre-tax IRR estimated at 129% (in March 2017 at US\$1,200 /oz)
- Testing of the underground extensions at depth estimated to take place in 2020

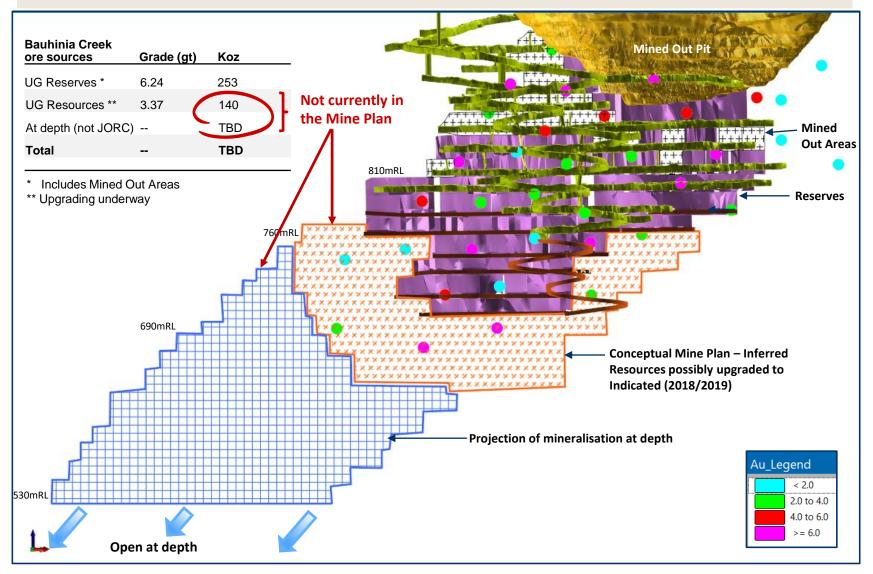
Ilunga underground portal (August 2018)





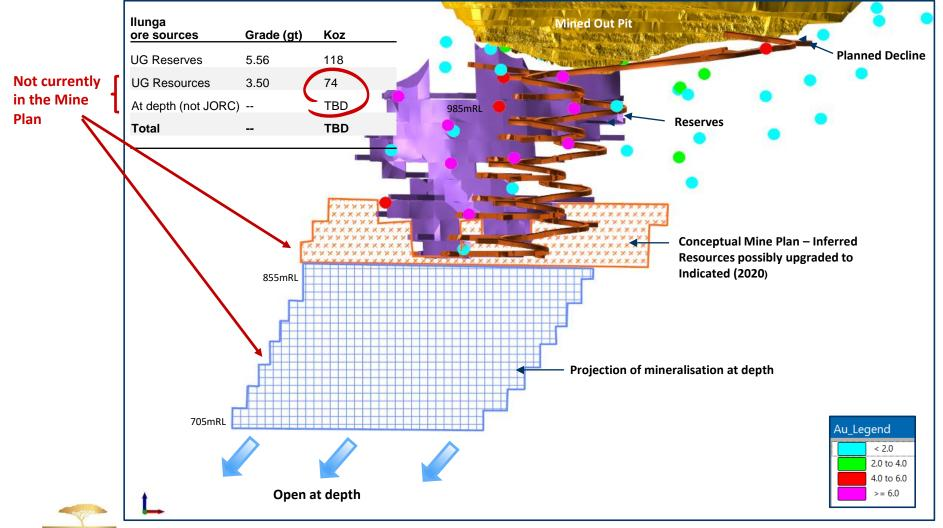
Exploration: Bauhinia Creek Life of Mine extension

UG mining over the last 18 months at Bauhinia Creek has led to a better understanding of the orebody and increased confidence that the orebody extends

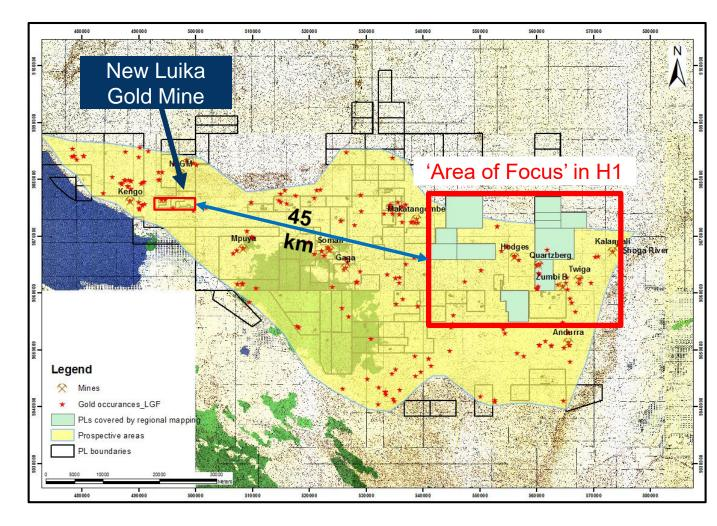


Exploration: Ilunga underground extension

- Potential upgrading of resources planned for 2020
- Strike length increases at depth with potential for resource conversion and continuation below the reserves



Exploration: Regional work is returning interesting results

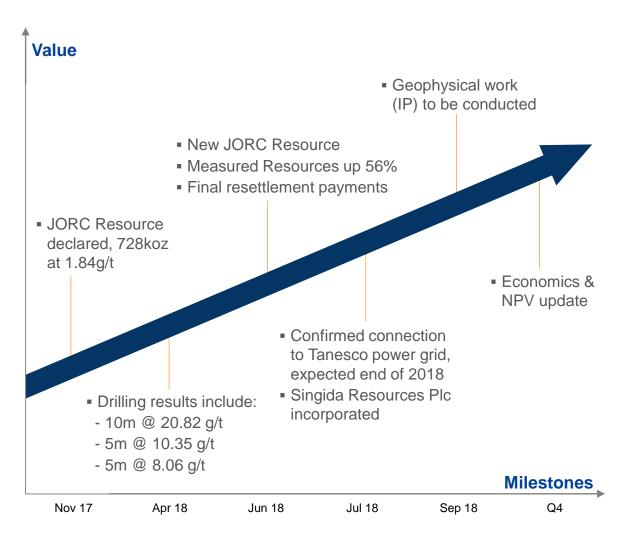


Area of Focus

- High grade mineralisation trends have been observed
- 234 rock chip grab samples have been collected, results returned include:
- 27.2 g/t
- 19.9 g/t
- 17.8 g/t
- 57 known artisanal or colonial gold mining operations have existed on Shanta's licences in the past
- 7 privately-owned mining operations engaged in production within this region together with a number of other aspiring developers and explorers



Singida: Momentum is building



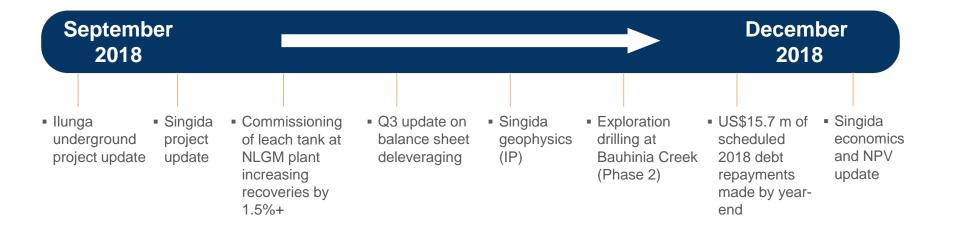
Upward trajectory at Singida

- Project activity ramping up with no incremental YTD costs to Shanta
- All work being carried out internally, led by the Owners Team established in Q1 2018
- Gearing up for potential asset-level financing
- Unlocking value for Shanta shareholders with no additional investment from shareholders





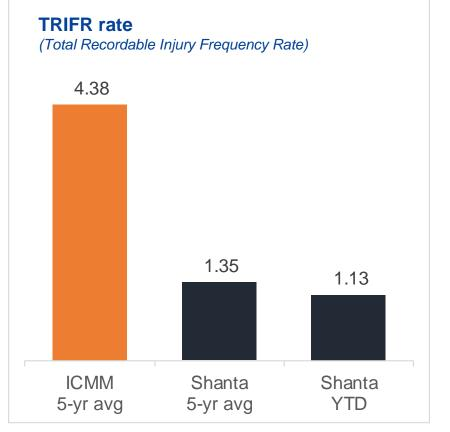
Near term shareholder value catalysts



Constructive engagement with the Government of Tanzania to repay and/or offset the US\$19 million VAT receivable (at August 2018)



Industry leading safety record



Note: The International Council on Metals & Mining's (ICMM) members comprise 27 of the largest global metals & mining companies



Shanta highlights

- No fatalities
- No LTIs YTD
- TIFR rate is within the lowest quartile of the ICMM industry members

www.shantagold.com

THEN

1.1

twitter.com/shanta_gold