

### **Disclaimer**





#### This Document comprises an institutional update presentation (the "Presentation") which has been prepared by and is the sole responsibility of Shanta Gold Limited (the "Company").

This Presentation does not constitute or form part of an admission document, listing particulars or a prospectus relating to the Company or any offer for sale or solicitation of any offer to buy or subscribe for any securities nor shall it or any part of it form the basis of or be relied on in connection with, or act as any inducement to enter into, any contract or commitment whatsoever or constitute an invitation or inducement to engage in investment activity under section 21 of the UK Financial Services and Markets Act 2000. This presentation does not constitute a recommendation regarding any decision to sell or purchase securities in the Company.

Notwithstanding the above, in the United Kingdom, this Presentation is only being given to persons reasonably believed by the Company to be investment professionals within the meaning of paragraph (5) of Article 19 persons in the business of disseminating information within the meaning of Article 47 of the Financial Services and Markets Act 2000 (Financial Promotion) Order 2005 (SI 2005/1529) or to high net worth companies or unincorporated associations within the meaning of paragraph (2) of Article 49 of the Financial Services and Markets Act 2000 (Financial Promotion) Order 2005 (SI 2005/1529), and the Proposed Offer will only be available to such persons who are also qualified investors within the meaning of section 86(7) FSMA purchasing as principal or in circumstances under section 86(2) FSMA. This Presentation is only being sent to persons reasonably believed by the Company to be investment professionals or to persons to whom it may otherwise be lawful to distribute it. If you are not such a person (i) you should not have received this Presentation and (ii) please return this Presentation to the Company's registered office as soon as possible and take no other action. If you are not such a person you may not rely on or act upon matters communicated in this Presentation. By accepting this Presentation the recipient represents and warrants that they are a person who falls within the above description of persons entitled to receive this Presentation.

#### This document has not been approved by an authorised person under Section 21 of the Financial Services and Markets Act 2000 ("FSMA").

This Presentation is not intended to be distributed, or passed on, directly or indirectly, to any other class of person and in any event under no circumstances should persons of any other description rely or act upon the contents of this Presentation. This Presentation and its contents are confidential and must not be distributed or passed on, directly or indirectly, to any other person. This presentation is being supplied to you solely for your information and may not be reproduced, further distributed or published in whole or in part by any other person.

No representation or warranty, express or implied, is made or given by or on behalf of the Company, its advisers or any of their respective parent or subsidiary undertakings or the subsidiary undertakings or any of the directors, officers or employees of any such person as to the accuracy, completeness or fairness of the information or opinions contained in this Presentation and no responsibility or liability is accepted by any person for such information or opinions or for any liability, howsoever arising (directly or indirectly) from the use of this Presentation or its content or otherwise in connection therewith. No person has been authorised to give any information or make any representations other than those contained in this Presentation and, if given and/or made, such information or representations must not be relied upon as having been so authorised. The contents of this Presentation are not to be construed as legal, financial or tax advice.


#### The information has not been verified nor independently verified by the Company's advisers and is subject to material updating, revision and further amendment.

The Company has not been, and will not be, registered under the United States Investment Company Act of 1940, as amended, and investors will not be entitled to the benefits of that Act. Neither this Presentation nor any copy of it may be taken or transmitted into the United States of America or its territories or possessions (the "United States"), or distributed, directly or indirectly, in the United States, or to any U.S Person as defined in Regulation S under the Securities Act 1933 as amended, including U.S resident corporations or other entities organised under the laws of the United States or any state there of or non-U.S branches or agencies of such corporations or entities or into Canada, Australia, Japan, or the Republic of Ireland. Neither this Presentation nor any copy of it may be taken or transmitted into or distributed in Canada, Australia, Japan, or the Republic of Ireland, or any other jurisdiction which prohibits the same except in compliance with applicable securities laws. Any failure to comply with this restriction may constitute a violation of United States or other national securities law. Forward-Looking Statements. Information contained in this Presentation may include 'forward-looking statements'. All statements other than statements of historical facts included herein, including, without limitation, those regarding the Company's financial position, business strategy, plans and objectives of management for future operations (including development plans and objectives relating to the Company's business) are forward-looking statements.

Such forward-looking statements are based on a number of assumptions regarding the Company's present and future business strategies and the environment in which the Company expects to operate in future. Actual results may vary materially from the results anticipated by these forward-looking statements as a result of a variety of factors. These forward-looking statements speak only as to the date of this Presentation and cannot be relied upon as a guide to future performance. The Company expressly disclaims any obligation or undertaking to disseminate any updates or revisions to any forward-looking statements contained in this Presentation to reflect any changes in its expectations with regard thereto or any change in events, conditions or circumstances on which any statement is based.









## Foundations for a mid-tier African gold producer

## **Shanta highlights**

**Producing gold company**—82,000 ounces ("oz") in 2015; Base Case Mine Plan (2016–2020) production averaging 84,000 oz per year

**High quality asset**—High grade, lowest quartile cost position All In Sustaining Costs ("AISC") of US\$845 /oz in 2015. Average of US\$695 /oz over the Mine Plan

**Strong cash flow generation**—Operating cash flow of US\$35 million ("m") in FY 2015 (Audited)

Guidance for 2016 annual production of 82-87,000 oz Lowered AISC guidance to US\$730-780 /oz

#### Significant LOM upside potential

- 1. Bauhinia Creek and Illunga open at depth and high grade
- 2. Satellite deposits within the mining licence
- 3. Adjacent prospecting licences within economic radius of plant

Singida development asset

Shareholder	Shares	%
Odey AM	107,873,112	19
Majedie AM	57,734,450	10
Ketan Patel	43,005,484	7
Brooks Macdonald	35,524,439	6
JP Morgan Securities	28,331,751	5
Hargreaves Lansdown AM	25,302,747	4
River & Mercantile	23,000,000	4
Hargreave Hale	21,319,970	4
Jonathan Leslie	17,444,088	3
Sub-total	359,536,041	62
Other	223,396,160	38
Total shares outstanding	582,932,201	100

Financial Position (July 18th)		
Current Price (pence)*		8.125
52 week range (pence)*		4.00-8.75
Shares Outstanding		583 million
Market Cap* (GBP)		47.3 million
Cash (US\$)		30.5 million
Gross Debt (US\$) <sup>2</sup>		75.0 million
Enterprise Value (US\$)		107.3 million

As at 18 July 2016

<sup>2</sup> Includes US\$9.1 million Bank M letter of credit for construction of the NLGM Power Station

### **About Shanta Gold**





- East Africa-focused gold producer, developer and explorer with 1,500 km<sup>2</sup> of prospective ground in Tanzania
- Committed to delivering sustainable low-cost mining operations through value engineering and optimisation
- Base case mine plan ("the Plan") delivered in Q3 2015 comprises:
  - ongoing surface mining
  - separate tailings recovery project
  - underground mining operation
- NLGM mine life extended to produce 443,000 oz from January 2016 - 2022, with excellent exploration upside within and surrounding the licence area
- Exploration and development to continually add and convert resources as subsequent Mine Plan updates, concurrent to stabilised, economically competitive production
- Pilot-scale production to commence at Singida Gold Project in 2017 in conjunction with exploration and updated feasibility study







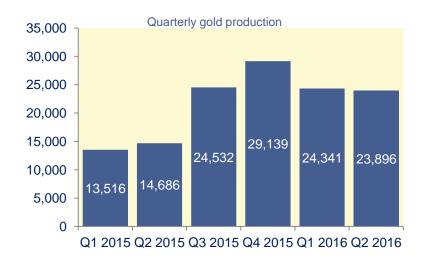


## Q2 2016 highlights





- Gold production of 23,896 oz (Q1 2016: 24,341 oz)
- Gold sales of 26,134 oz at an average price of US\$1,246 per oz ("/oz") (Q1 2016: 21,486 oz at an average price of US\$1,132 /oz)
- Cash Cost of US\$429 /oz (Q1 2016: US\$445 /oz) and AISC of US\$664 /oz (Q1 2016: US\$600 /oz)
- No lost time injuries
- Underground project portal and decline development started in June 2016 and remains on track and on budget for first production of ore from underground in Q2 2017
- The Luika River dam complete
- Work began on the second Tailings Storage Facility ("TSF2")
- Exploration drilling delivered excellent intersections at the Ilunga prospect at depth and along strike as a result of second phase program in Q2 2016

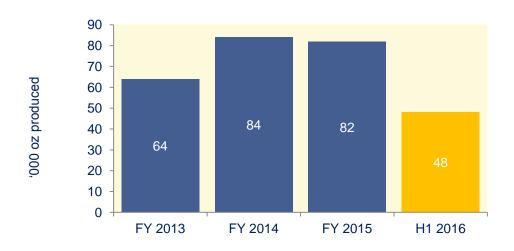


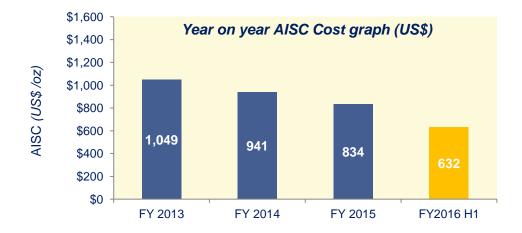






## **NLGM** operational performance





<sup>\*</sup>Total cash cost per ounce, AISC not reported





## **Production performance quarter-on-quarter**

	Q2 2016	Q1 2016	FY 2015	Q4 2015	Q3 2015	Q2 2015	Q1 2015
Tonnes ore mined	266,686	193,558	478,144	184,167	147,324	89,368	57,285
Tonnes ore milled	151,698	149,128	563,619	155,622	150,216	119,857	137,924
Grade (g/t)	5.48	5.69	4.96	6.50	5.68	4.27	3.38
Recovery (%)	89.5	89.3	89.6	89.5	89.5	89.3	90.1
Gold Production (ounces)	23,896	24,341	81,873	29,139	24,532	14,686	13,516
Gold Sales (ounces)	26,134	21,486	80,622	29,228	26,254	11,590	13,551
Silver production <sup>1</sup>	36,316	35,144	121,682	39,153	36,107	22,145	24,278
Realised gold price (US\$ /oz)	1,246	1,132	1,163	1,087	1,175	1,222	1,252

<sup>&</sup>lt;sup>1</sup>Note that the full production figures included pending closure of the silver stream.









## **Financial highlights**

- Q2 2016 cash generated from operations of US\$13.1m (Q1 2016: US\$2.8m). US\$19.3m increase in inventory and US\$11.2 m increase in receivables and prepayments in Q2
- Q2 2016 capital expenditure of US\$7.0 m (Q1 2016: US\$5.6 m) including open pit development expenditure
- Cash balance of US\$30.5 m (Q1 2016: US\$16.3 m)

2015 AISC of US\$845 /oz places Shanta in the lowest quartile of current producers

Q2 2016 Cash Cost and AISC of US\$429 /oz and US\$664 /oz respectively

All figures US\$m	Q2'16	Q1'16	Q4'15
Cash generated from operations	13.1	2.8	17.3
Capital expenditure	7.0	5.6	6.2
Gross Debt	75.0	74.7	60.2
Cash balance	30.5	16.3	19.1
Net debt	44.5	58.4	41.1





## **Development & Exploration Update**





#### **DEVELOPMENT**

- Underground project development remains on schedule and within budget
- All requisite approvals received, development of the portal and decline has started and production of ore from the Bauhinia Creek stopes is anticipated in Q2 2017
- Project now fully resourced in terms of employees and equipment
- Shanta has begun construction of TSF2 which will be commissioned later in 2016
- Luika River dam has completed its first stage of construction providing additional storage of 350Ml of water

#### **EXPLORATION / POTENTIAL**

- Ongoing exploration results from satellite deposits are encouraging with updates on Ilunga announced on 12 April 2016 and after Quarter-end on 6 July 2016
- Second stage of drilling was undertaken during the quarter at Ilunga to extend understanding of resource at depth and along strike - Ilunga is now the top priority for further exploration efforts within the NLGM mining licence
- Near mine exploration and development campaign is a key component of the ongoing strategy
- An updated Resources and Reserves statement is expected at the end of Q3 2016 which will incorporate newly
  defined reserves into an updated mine plan extending the project's life and further improving the economics
- Further progress in the development of the Singida Project with planned pilot mining operations

## **Organic growth potential**







# Extensions at depth

- Additional resources brought into the Plan to further extend the life of the high grade underground resources, push out capital expenditure, extend the life of the operation and improve the NPV
- · Elizabeth Hill, Jamhuri, Ilunga, Shamba
- Within existing mining licence rapid development

# 2 NLGM Satellite deposits

- High grade underground deposits at Bauhinia Creek and Luika are open at depth and carry inferred resources that will be further explored
- Inferred resource at depth of 91,000 oz of at 4.8 g/t (3 g/t cut-off) at Bauhinia Creek

## 3 Surrounding licences


- · 20km economic radius
- Medium term potential
- Strong exploration capability

## **Key achievements**

- July 2015: NLGM resource upgrade to 1.3m oz (1g/t cut-off)
- September 2015: Base Case Mine Plan announced including 506k oz of reserves at 5.9 g/t
- September 2015: Elizabeth Hill resource upgrade to 128k oz
- January 2016: Elizabeth Hill reserve upgrade to 28k oz from 5k oz
- February 2016: RC & DD drilling programme has been completed at Askari
- April 2016: Drilling programmes completed at Ilunga and Black Tree Hill
- July 2016: Phase 2 drilling completed at Ilunga producing encouraging results









## **Q2 2016 Summary**


#### **SUMMARY**

- Q2 2016 quarterly gold production of 23,896 oz and gold sales of 26,134 oz
- Q2 2016 Cash Cost of US\$429 /oz and AISC of US\$664 /oz
- Annual production guidance reiterated for FY 2016 of 82,000 87,000 oz
- Lowered AISC guidance to US\$730-780 /oz from US\$750-800 /oz
- Underground project development remains on schedule and within budget

#### **FIVE YEAR OUTLOOK**

- Production for five years from 2016 to average 84,000 oz per annum
- NLGM mine life extended to produce 443,000 oz between January 2016 2022, with potential to subsequently add and convert further resources
- Underground production expected to commence from Q2 2017
- Targeted exploration program advancing multiple near mine and on licence mineralisation
- Subsequent resource upgrades to be added into the mine plan, benefitting from un-utilised mill capacity



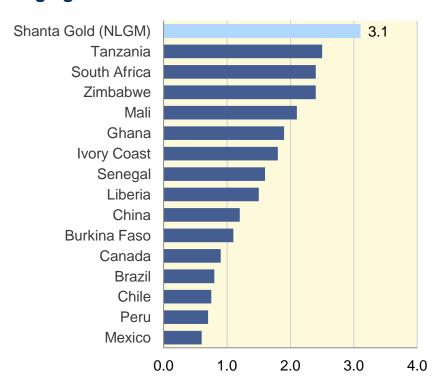


## High quality asset





### High grade resource



Total resource grade of gold deposits, by country (g/t)

Source: BMO Capital Markets Research, Metal Economics Group

#### Shanta Gold—New Luika resources

		Gold	d Oz (000s)
Deposit	Grade (g/t)	Resource 1	Reserve <sup>2</sup>
Bauhinia Creek	5.3	438	348
Luika	3.1	192	108
Elizabeth Hill <sup>3</sup>	1.6	116	28
Jamhuri	1.8	90	8
Black Tree Hill <sup>3</sup>	1.3	80	5
Ilunga	3.5	93	18
Shamba	2.1	25	9
Total NLGM <sup>4</sup>	3.1	1,034	524

#### Note:

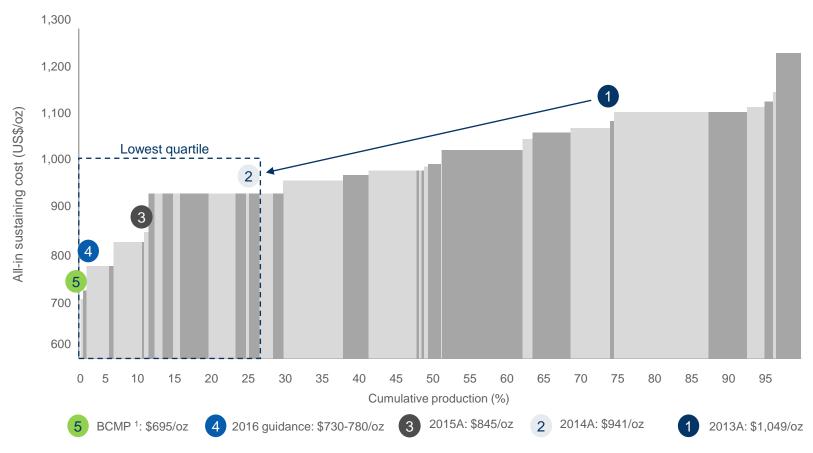
- 1. As of July 2015, resources is inclusive of reserves
- Base Case Mine Plan of 506koz plus incremental 23koz from Elizabeth Hill reserve upgrade less 5koz reduction at BTH. Split 37% OP and 63% UG (using a 3.0 g/t cutoff at BC and 3.5 g/t cut-off at Luika)
- 3. Elizabeth Hill as of Jan 2016. BTH as of Apr 2016
- 4. Excludes Singida development asset with 858k oz at 1.0 g/t cutoff

## Low cost producer





## Lowest quartile cost position



Source: Bloomberg, company reports

Shanta Gold 2013-15 actual AISC (2015 unaudited)

Note:

Average AISC over the Base Case Mine Plan (2016-22)



## Sept 2015 – Mine Plan

Strategy: maximise value through optimised use of existing assets and extension of mine life within and in close proximity to the mining licence

- Includes ongoing surface mining, a tailings recovery project and incorporates the underground mining operation
- Extraction of 2.79 Mt for the production of 443,000 oz from January 2016 to Q1 2022 with 133,000 oz (30%) from open pit and 310,000 oz (70%) from underground resulting in combined NPV of US\$110.4 million (US\$1200 /oz)
- A separate tailings recovery project produces a further 19,000 oz with a project NPV of US\$5.1m at an 8% discount rate and a pre-tax IRR of 49%
- Substantial scope to improve the mine plan from further resource delineation unutilised mill capacity over the next five years representing 362,000 tonnes of spare throughput
- Production for next five years averages 84,000 oz pa

### **Key assumptions**

Base-Case Mine Plan Summary		
Open pit and underground reserve	2.65 Mt at 5.9 g/t for 506,000 oz	
Projected mine life	Six years	
NPV (post-tax) at 8% (US\$1200 /oz)	US\$110.4 m from 1 Jan 2016	
Total capital expenditure over project life	US\$77.6 m from 1 Jan 2016	
Payback period	Three years	
Life of Mine Cash Cost	US\$535 /oz	
Life of Mine AISC	US\$695 /oz	

## NPV Gold Price & Discount Rate Sensitivity

Gold price	Discount rates		
	5%	8%	10%
US\$1,100/oz	87.3	76.1	69.6
US\$1,200/oz	124.8	110.4	102.0
US\$1,300/oz	162.4	144.8	134.5





## **Shanta Gold share price**

## Share price trading history (SHG.L)



# Risk reduction through focus on broad Business Sustainability



- ► Shanta Gold's CSR commitment of 0.5% of revenue per year deployed in local programs
- ► Shanta Gold's employee base is 93% Tanzanian

## **Employment**

- NLGM has grown to be a major source of new employment
- Over 40% of workforce from NLGM currently employed from local communities

## **Education**

- Construction of 6 classrooms and 8 offices at Mbangala
- Ancillary equipment provided
- Laboratory constructed at Saza Secondary School

## Health

- Provision of the site ambulance to transport patients from Mbangala to hospital in Mwakajuni
- Bore hole drilling for water supply
- Dispensaries at Maleza and Mbangala

## **Community**

- Local regular engagement
- Education and managing expectations
- Work to attract alternative economic development





## **Experienced African team**

Function	Name	Background
CEO	Dr. Toby Bradbury	30 years' experience in mine operations and development in Africa and Australia. Previously COO for Anvil Mining (DRC) and Senior VP at AngloGold Ashanti (Ghana)
CFO	Mark Rosslee	Mark has over 25 years experience in the mining sector and having held a number of senior financial positions with De Beers, Namdeb Diamond Corporation, Southern Era, Metallon Gold, Central African Gold, Bauba Platinum and Elitheni Coal.
GM (New Luika)	Scott Yelland	Mining engineer with over 30 years' experience, including in Ghana and Zambia Previously with Rio Tinto, Kinross and Ashanti Goldfields
Deputy GM	Honest Mrema	Tanzanian national, mining engineer with 19 years' experience including in Mali, DRC, Ghana Previously with Anglo American, Barrick, Endeavour and Resolute
GM Singida	Philbert Rweyemamu	Tanzanian national, mining engineer with >35 years experience in Tanzania, Botswana and South Africa with De Beers and Acacia
Metallurgy	Wally Channon	Chartered Engineer with 40 years' experience in metallurgical and mining industries Previously 26 years at Anglo American and 10 years at Zimplats
Projects	lan Fielding	Chartered Engineer with 40 years' experience in process and mining industries 28 years in Africa, previously with Anglo American
Occupational Health/ Community Relations	Dr. Menrad Kambewe	Tanzanian medial doctor of 18 years. Close relationships with community
Head of Exploration	Peet Prinsloo	24 years' mining and exploration experience, including 16 years in Tanzania 8 years experience in the Lupa Goldfield
Administration Manager	Calvin Mlingi	Tanzanian national and trained lawyer. Corporate affairs experience in Tanzania
Underground Manager	Richard Dunn	24 years' mining and geotechnical experience including 16 years underground development and operations in DRC, Ghana and Mali



## Tanzania: an attractive operating environment

Africa's 4th largest gold producer, after South Africa, Ghana and Mali

#### Tanzania mining regime

- Two key goldfields: Lake Victoria and Lupa
- Sophisticated infrastructure network
- Stable political environment, pro-mining, position resources as key economic growth driver, workable tax and regulatory regime
- 100% capital allowances
- Favourable corporate tax rate—30%
- Dividend tax—10%
- Royalty—4%

Selected gold companies in Tanzania		
Company:	Gold production:	
Acacia Mining	732koz pa (2015)—3 mines in Northern Tanzania	
AngloGold Ashanti	477koz pa (2014)—Geita mine	
Shanta Gold	82koz pa (2015)—New Luika Gold Mine	

Source: Company reports, Tanzania Chamber of Mines

Snapshot		
Population	52 million (2014)	
Capital City	Dodoma (Dar es Salaam is the de facto commercial capital)	
Religion	Christian/Muslim	
Economy		
GDP 2014	\$48 billion	
Primary Industries	Agriculture, tourism, mining	
2014 GDP Growth	7.0%	
Political		
System	Parliamentary republic (democratic)	
Elections	Every 5 years (most recently in October 2015)	

Source: World Bank, various



