

# Q12022 PRODUCTION & OPERATIONAL UPDATE



26 April 2022



### Disclaimer

This Document comprises an institutional update presentation (the "Presentation") which has been prepared by and is the sole responsibility of Shanta Gold Limited (the "Company").

This Presentation does not constitute or form part of an admission document, listing particulars or a prospectus relating to the Company or any offer for sale or solicitation of any offer to buy or subscribe for any securities nor shall it or any part of it form the basis of or be relied on in connection with, or act as any inducement to enter into, any contract or commitment whatsoever or constitute an invitation or inducement to engage in investment activity under section 21 of the UK Financial Services and Markets Act 2000. This presentation does not constitute a recommendation regarding any decision to sell or purchase securities in the Company.

Notwithstanding the above, in the United Kingdom, this Presentation is only being given to persons reasonably believed by the Company to be investment professionals within the meaning of paragraph (5) of Article 19 persons in the business of disseminating information within the meaning of paragraph (2) of Article 47 of the Financial Services and Markets Act 2000 (Financial Promotion) Order 2005 (5) 2005/1529), or to high net worth companies or unincorporated associations within the meaning of paragraph (2) of Article 49 of the Financial Services and Markets Act 2000 (Financial Promotion) Order 2005 (5) 2005/1529), and the Proposed Offer will only be available to such persons who are also qualified investors within the meaning of section 86(7) FSMA purchasing as principal or in circumstances under section 86(2) FSMA. This Presentation is only being service reasonably believed by the Company to be investment professionals or to persons to whom it may otherwise be lawful to distribute it. If you are not such a person (1) you should not have received this Presentation and (ii) please return this Presentation to receive this Presentation. By accepting this Presentation the receipent represents and warrants that they are a person within the above description of persons entitled to receive this Presentation.

#### This document has not been approved by an authorised person under Section 21 of the Financial Services and Markets Act 2000 ("FSMA").

This Presentation is not intended to be distributed, or passed on, directly or indirectly, to any other class of person and in any event under no circumstances should persons of any other description rely or act upon the contents of this Presentation. This Presentation and its contents are confidential and must not be distributed or passed on, directly or indirectly, to any other person. This presentation is being supplied to you solely for your information and may not be reproduced, further distributed or published in whole or in part by any other person.

No representation or warranty, express or implied, is made or given by or on behalf of the Company, its advisers or any of their respective parent or subsidiary undertakings or the subsidiary undertakings of any such parent undertakings or any of the directors, officers or employees of any such person as to the accuracy, completeness or fairness of the information or opinions contained in this Presentation and no responsibility or liability is accepted by any person for such information or opinions or for any liability, howsoever arising (directly or indirectly) from the use of this Presentation or its content or otherwise in connection therewith. No person has been authorised to give any information or make any representations other than those contained in this Presentation and, if given and/or made, such information or representations must not be relied upon as having been so authorised. The contents of this Presentation are not to be construed as legal, financial or tax advice.

#### The information has not been verified nor independently verified by the Company's advisers and is subject to material updating, revision and further amendment.

The Company has not been, and will not be, registered under the United States Investment Company Act of 1940, as amended, and investors will not be entitled to the benefits of that Act. Neither this Presentation nor any copy of it may be taken or transmitted into the United States of America or its territories or possessions (the "United States"), or distributed, directly or indirectly, in the United States, or to any U.S Person as defined in Regulation S under the Securities Act 1933 as amended, including U.S resident corporations or other entities or janised under the laws of the United States or any state there of or non-U.S branches or agencies of such corporations or entities or into Canada, Australia, Japan, or the Republic of Ireland. Neither this Presentation nor any copy of it may be taken or transmitted into or distributed in Canada, Australia, Japan, or the Republic of Ireland. Neither this Presentation nor any copy of it may be taken or transmitted into or distributed in Canada, Australia, Japan, or the Republic of Ireland, or any other jurisdiction which prohibits the same except in compliance with applicable securities laws. Any failure to comply with this restriction may constitute a violation of United States or other national securities law. Forward-Looking Statements. All statements of historical facts included herein, including, without limitation, those regarding the Company's financial position, business strategy, plans and objectives of management for future operations (including development plans and objectives relating to the Company's business) are forward-looking statements.

Such forward-looking statements are based on a number of assumptions regarding the Company's present and future business strategies and the environment in which the Company expects to operate in future. Actual results may vary materially from the results anticipated by these forward-looking statements as a result of a variety of factors. These forward-looking statements speak only as to the date of this Presentation and cannot be relied upon as a guide to future performance. The Company expressly disclaims any obligation or undertaking to disseminate any updates or revisions to any forward-looking statements contained in this Presentation to reflect any changes in its expectations with regard thereto or any change in events, conditions or circumstances on which any statement is based.

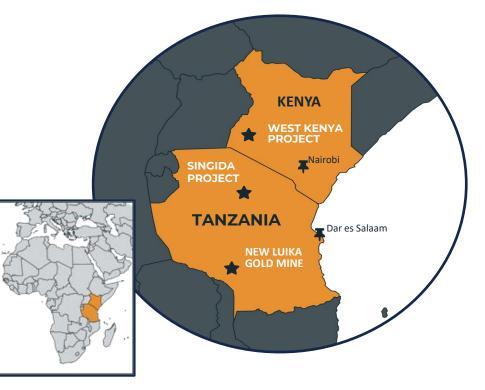


### SHANTA GOLD SNAPSHOT

East-Africa focused portfolio of assets totaling c.US\$500 million of Net Present Value

Summary Capitalisation <sup>1</sup>	
Share Price (25-Apr-22)	9.8p
Market Capitalisation	US\$130 m
Net Cash <sup>2</sup>	US\$1 m
Enterprise Value	US\$129 m
Dividend yield	2.0%

Top Shareholders <sup>2</sup>						
13.5%						
6.5%						
6.0%						
5.9%						
5.2%						



2 As of 31 March 2022



## **Q1 2022 OPERATIONAL AND FINANCIAL HIGHLIGHTS**

Q1'22 production in line with Q4'21, as previously guided



Ŧ

**Gold production** 11,408 oz (Q4 2021: 12,244 oz)

Safety record



Zero LTI's since December 2017

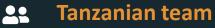
# Singida

NPV<sub>№</sub> US\$56 m, IRR 49 % Construction progressing on track, now 51% complete

**Sustainability** 

Inaugural 2021 Sustainability **Report released** 





Global workforce > 99% Tanzanian

Development costs included in AISC, in line with WGC definition

Derived as unrestricted cash and the sale value of doré available for sale at the end of the Period

This figure has been provided for illustrative purposes only and no reliance can, or is to be, placed on it





# **QUARTERLY PRODUCTION STATISTICS**

Mining from the 8 g/t Crown Pillar commenced on 19 April 2022, significantly de-risking 2022 production plan of 68-76 Koz

Metric	Q1 2022	FY 2021	Q4 2021	Q3 2021	Q2 2021	Q1 2021	FY 2020	Q4 2020	Q3 2020	Q2 2020
Tonnes ore mined (OP+UG)	218,318	779,102	209,819	213,420	223,083	132,780	688,262	200,550	195,183	141,687
Tonnes ore milled	214,204	834,607	218,991	223,338	200,511	191,767	712,945	181,425	181,036	176,415
Grade (g/t)	1.90	2.33	2.00	2.23	2.49	2.67	4.03	3.91	3.84	4.36
Recovery (%)	87.2	88.4	87.1	88.6	88.6	89.1	89.7	90.4	89.3	89.7
Gold production (ounces)	11,408	55,280	12,244	14,194	14,201	14,641	82,978	20,622	19,973	22,216
Gold sales (ounces)	10,527	57,516	13,538	12,001	16,828	15,149	83,228	19,018	20,192	23,932
Realised gold price (US\$ /oz)	1,883	1,801	1,796	1,790	1,812	1,801	1,495	1,396	1,524	1,633

5



# NLGM: 2022 PRODUCTION GUIDANCE OF 68-76 Koz SIGNIFICANTLY DE-RISKED

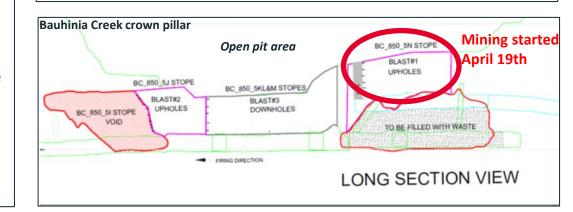
### ...with mining now underway from the high-grade Crown Pillar

#### 2022 guidance

- 2022 gold production is weighted approximately 65% towards H2 2022
- Reflects mining of the high-grade Bauhinia Creek Crown Pillar previously estimated to begin in May 2022, <u>now one month early</u> <u>in April 2022</u>
- Crown Pillar consists of 83,000 tonnes grading 8.4 g/t containing around 22,500 oz
- Quarterly gold production will increase from Q1 2022 with commencement of the Crown Pillar mining
- AISC of US\$1,050 1,250 /oz

#### 2022 Mining Profile

- Forecasted tonnes mined split 24% from open pit and 76% from underground
  - open pit mining predominantly at Elizabeth Hill
  - over 95% of underground ounces coming from existing underground mines at Bauhinia Creek and Luika
- Underground mined head grade increases from average of 2.6 g/t in H1 to 4.8 g/t in H2 attributable to the Crown Pillar





### SINGIDA – CONSTRUCTION PROGRESS UPDATE

### Mine construction now 51% completed; first gold production in Q1 2023

Installation of the Crusher

Manufacturing of the Grinding & Gravity Circuit Mill is 100% complete with delivery due in late April 2022

Key infrastructure: bulk power, water, buildings, fencing are progressing on track

Ore stockpile: 59,470 tonnes grading 1.72 g/t for 3,291 oz









## WEST KENYA MINERAL RESOURCE UPDATE

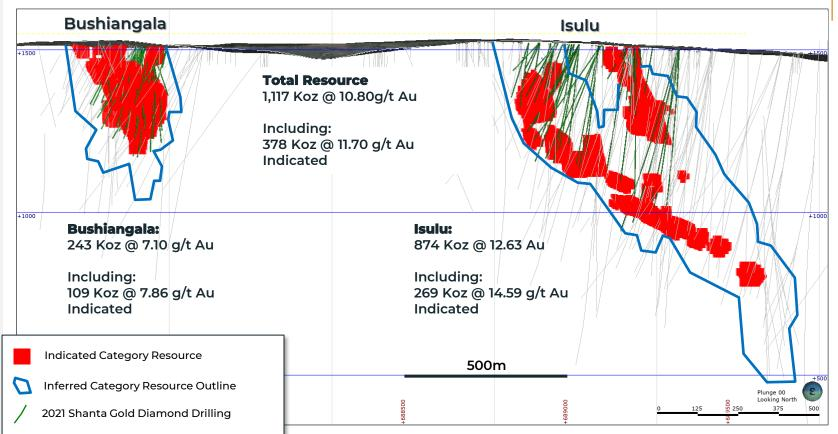
- Total resources: +31% to 1.55 million oz gold
- Isulu and Bushiangala resources: 1.12 million oz @ 10.80 g/t
- Indicated resources up by +221% to 377,840 oz @ 11.70 g/t since September 2021
- Indicated Oxides: 67,070 oz @ 15.84 g/t
- 2022 Target: additional 700,000 oz targeted for conversion to Indicated

	Indicated		Inferred		Total	
Deposit	Grade (Au g/t)	Ounces (k)	Grade (Au g/t)	Ounces (k)	Grade (Au g/t)	Ounces (k)
Bushiangala	7.86	109	6.59	134	7.10	243
Isulu	14.59	269	11.92	605	12.63	874
Liranda Region	11.70	378	10.39	739	10.80	1,117
Ramula <sup>1</sup>	-	-	2.08	434	2.08	434
West Kenya Project	11.70	378	5.36	1,173	6.18	1,551

1. The Ramula Region, located 35 km from the Liranda Region, currently hosts 7 targets including the Ramula deposit Table above excludes the Bumbo polymetallic JORC compliant resource



### WEST KENYA LIRANDA CORRIDOR – TARGETED LONG SECTION



QI 2022 PRODUCTION OPERATIONAL UPDATE Resource reported at cut-off grade (COG) of 3.0 g/t Au for fresh zone and 1 g/t Au for oxide zone

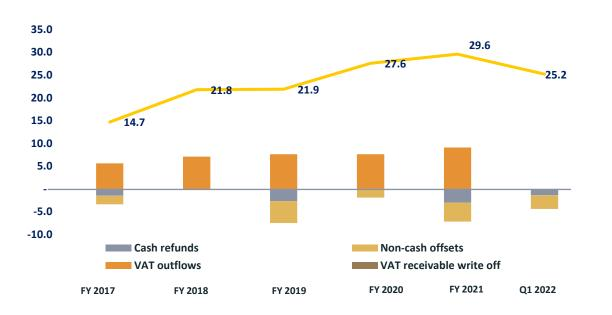


### VAT RECEIVABLE IN TANZANIA

US\$3.0 m of non-cash offsets and US\$1.4 m of cash refunds received in Q1 2022

Positive discussions with senior government members around historical VAT Receivable of US\$23 million

SHANTA'S VAT RECEIVABLE GROWTH (US\$m)1



#### Comments

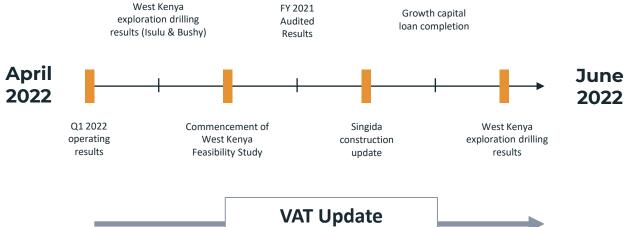
- VAT refunds are current
- Shanta has offset all of its approved VAT refunds.
  Remaining VAT refunds remain subject to an audit by the TRA, prior to being available for offsets
- Historical VAT of US\$23 m in discussion for settlement

WWW.SHANTAGOLD.COM

1. 2017-2021 figures per audited annual financial statements, Q1 2022 figures per unaudited quarterly results



### **VALUE CATALYSTS**



(Out of Court Settlement Tbd)

Q1 2022 PRODUCTION OPERATIONAL UPDATE

 $\wedge$ 





 $\wedge$ 

#### EMAIL

Investors: investorrelations@shantagoldltd.com Employment: jobs@shantagold.com General enquiries: info@shantagold.com

#### **TANZANIA REGISTERED OFFICE**

#### Address

Shanta Mining Co. Ltd 202, 2nd Floor, Renaissance Plaza, Plot No. 498, Haile Selassie Road, Masaki P.O. Box 79408 Dar es Salaam Tanzania

#### **Contact numbers**

Tel: +255 22 2925148-50 Fax: +255 22 2925151 Email: mining@shantagold.com www.shantagold.com

#### **GUERNSEY REGISTERED OFFICE**

**Registered Address** 11 New Street St Peter Port Guernsey GY1 2PF

#### Mailing Address

PO Box 91 11 New Street St Peter Port Guernsey GY1 3EG

**Contact numbers** Tel: +44 (0) 1481 732 153 Fax: +44 (0) 1481 712 167

# **CONTACT US**

13

🍠 @shanta\_gold