

# Q2 2022 PRODUCTION & OPERATIONAL UPDATE





#### Disclaimer

#### This Document comprises an institutional update presentation (the "Presentation") which has been prepared by and is the sole responsibility of Shanta Gold Limited (the "Company").

This Presentation does not constitute or form part of an admission document, listing particulars or a prospectus relating to the Company or any offer for sale or solicitation of any offer to buy or subscribe for any securities nor shall it or any part of it form the basis of or be relied on in connection with, or act as any inducement to enter into, any contract or commitment whatsoever or constitute an invitation or inducement to engage in investment activity under section 21 of the UK Financial Services and Markets Act 2000. This presentation does not constitute a recommendation regarding any decision to sell or purchase securities in the Company.

Notwithstanding the above, in the United Kingdom, this Presentation is only being given to persons reasonably believed by the Company to be investment professionals within the meaning of paragraph (3) of Article 19 persons in the business of disseminiating information within the meaning of Article 47 of the Financial Services and Markets Act 2000 (Financial Promotion) Order 2005 (SI 2005/IS29), and the Proposed Offer will only be available to such persons who are also qualified investors within the meaning of section 86(7) FSMA purchasing as principal or in circumstances under section 86(2) FSMA. This Presentation is only being sent to persons reasonably believed by the Company to be investment professionals or to persons to whom it may otherwise be lawfull to distribute it. If you are not such a person (i) you should not have received this Presentation and (iii) please return this Presentation to the Company's registered office as soon as possible and take no other action. If you are not such a person who may not rely on or act upon matters communicated in this Presentation. By accepting this Presentation the recipient represents and warrants that they are a person who falls within the above description of persons entitled to receive this Presentation.

#### This document has not been approved by an authorised person under Section 21 of the Financial Services and Markets Act 2000 ("FSMA").

This Presentation is not intended to be distributed, or passed on, directly or indirectly, to any other class of person and in any event under no circumstances should persons of any other description rely or act upon the contents of this Presentation. This Presentation and its contents are confidential and must not be distributed or passed on, directly or indirectly, to any other person. This presentation is being supplied to you solely for your information and may not be reproduced, further distributed or published in whole or in part by any other person.

No representation or warranty, express or implied, is made or given by or on behalf of the Company, its advisers or any of their respective parent or subsidiary undertakings or the subsidiary undertakings or fan year the undertakings or any of the directors, officers or employees of any such person as to the accuracy, completeness or fairness of the information or opinions contained in this Presentation and no responsibility or liability is accepted by any person for such information or opinions or for any liability, howsoever arising (directly or indirectly) from the use of this Presentation or its content or otherwise in connection therewith. No person has been authorised to give any information or make any representations other than those contained in this Presentation and, if given and/or made, such information or representations must not be relied upon as having been so authorised. The contents of this Presentation are not to be construed as legal, financial or tax advice.

#### The information has not been verified nor independently verified by the Company's advisers and is subject to material updating, revision and further amendment.

The Company has not been, and will not be, registered under the United States Investment Company Act of 1940, as amended, and investors will not be entitled to the benefits of that Act. Neither this Presentation nor any copy of it may be taken or transmitted into the United States of America or its territories or possessions (the "United States"), or distributed, directly or indirectly, in the United States, or to any U.S Person as defined in Regulation S under the Securities Act 1933 as amended, including U.S resident corporations or other entities or anise or apencies of such corporations or entities or into Canada, Australia, Japan, or the Republic of Ireland. Neither this Presentation nor any copy of it may be taken or transmitted into or distributed in Canada, Australia, Japan, or the Republic of Ireland, or any other jurisdiction which prohibits the same except in compliance with applicable securities laws. Any failure to comply with this restriction may constitute a violation of United States or other national securities law. Forward-Looking Statements. Information contained in this Presentation may include 'forward-looking statements.' All statements of historical facts included herein, including, without limitation, those regarding the Company's financial position, business strategy, plans and objectives of management for future operations (including development plans and objectives relating to the Company's business) are forward-looking statements.

Such forward-looking statements are based on a number of assumptions regarding the Company's present and future business strategies and the environment in which the Company expects to operate in future. Actual results may vary materially from the results anticipated by these forward-looking statements as a result of a variety of factors. These forward-looking statements speak only as to the date of this Presentation and cannot be relied upon as a guide to future performance. The Company expressly disclaims any obligation or undertaking to disseminate any updates or revisions to any forward-looking statements contained in this Presentation to reflect any changes in its expectations with regard thereto or any change in events, conditions or circumstances on which any statement is based.



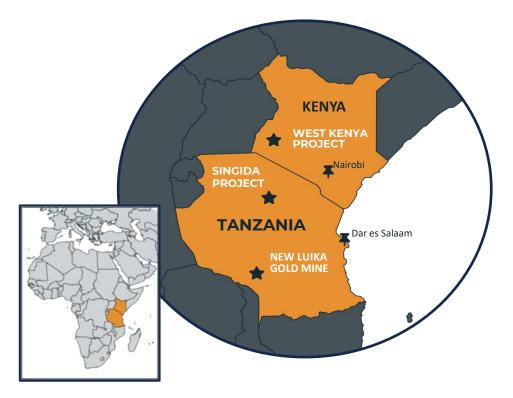
#### SHANTA GOLD SNAPSHOT


#### **East-Africa focused portfolio with attractive valuation**

Summary Capitalisation <sup>1</sup>					
Share Price (20-Jul-22)	8.6p				
Market Capitalisation	US\$109 m				
Net Cash <sup>2</sup>	US\$9 m				
Enterprise Value	US\$100 m				
Dividend yield	2.4%				

Excludes US\$20 million 4-year Stanbic loan which was disbursed on 15 July 2022

Top Shareholders <sup>2</sup>				
Odey	13.5%			
Directors	6.5%			
Sustainable Capital	6.0%			
River and Mercantile	5.2%			





As of 30 June 2022

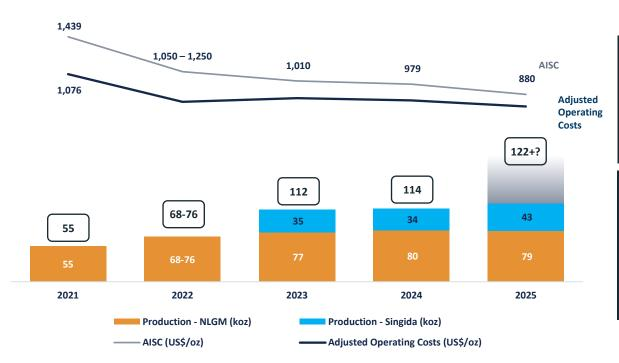




#### SHANTA GOLD FIVE-YEAR PLAN SUMMARY

#### Annual gold production set to rapidly grow

#### Forecast gold production and costs<sup>1,2</sup>



# 473 koz

Group-wide 5-year gold production forecast from Tanzanian assets

# 116 koz p.a.

Average gold production during 2023 – 2025 from Tanzanian assets

<sup>3.</sup> AISC includes corporate overheads and development costs and has been calculated in accordance with the World Gold Council definition assuming royalties payable at a spot price of US\$1,700/oz





<sup>1.</sup> NLGM – New Luika Gold Mine, Singida - Singida Gold Mine, WKP – West Kenya Project

<sup>2.</sup> The 5-year plan is a 60-month plan from H2 2021 to H1 2026, whereas this graph denotes the next 5 calendar years (2021 inclusive)



#### **Q2 2022 OPERATIONAL AND FINANCIAL HIGHLIGHTS**

Portfolio of assets making strong contributions to Shanta's growth prospects supported by a very healthy balance sheet



# **Gold production**

17,527 oz (Q1 2022: 11,408 oz)



# **West Kenya**

NPV<sub>8%</sub> US\$340 m<sup>3</sup>, IRR 110 %



### Available liquidity<sup>1</sup>

US\$14.5 m (Q1 2021: US\$13.4 m)




## Singida

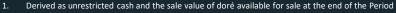
NPV<sub>8%</sub> US\$56 m<sup>3</sup>, IRR 49 % Construction progressing on track for Q1 2023 production start-up



#### **Tanzanian team**

Global workforce > 99% Tanzanian





Development costs included in AISC, in line with WGC definition





<sup>3.</sup> This figure has been provided for illustrative purposes only and no reliance can, or is to be, placed on it

#### **QUARTERLY PRODUCTION STATISTICS**

De-risking of 2022 production target from supplementary grade control drilling and successful mining of the Bauhinia Creek Crown Pillar

Metric	Q2 2022	Q1 2022	FY 2021	Q4 2021	Q3 2021	Q2 2021	Q1 2021	FY 2020	Q4 2020	Q3 2020
Tonnes ore mined (OP+UG)	224,636	218,318	779,102	209,819	213,420	223,083	132,780	688,262	200,550	195,183
Tonnes ore milled	216,184	214,204	834,607	218,991	223,338	200,511	191,767	712,945	181,425	181,036
Grade (g/t)	2.83	1.90	2.33	2.00	2.23	2.49	2.67	4.03	3.91	3.84
Recovery (%)	88.7	87.2	88.4	87.1	88.6	88.6	89.1	89.7	90.4	89.3
Gold production (ounces)	17,527	11,408	55,280	12,244	14,194	14,201	14,641	82,978	20,622	19,973
Gold sales (ounces)	17,225	10,527	57,516	13,538	12,001	16,828	15,149	83,228	19,018	20,192
Realised gold price (US\$ /oz)	1,866	1,883	1,801	1,796	1,790	1,812	1,801	1,495	1,396	1,524

#### SINGIDA – CONSTRUCTION PROGRESS UPDATE

#### Mine construction remains on track with first gold production scheduled for Q1 2023

Installation of the Metso built Crushing Circuit is progressing well and on schedule being 97.5% completed

Delivery of 80% of the Grinding & Gravity Circuit Mill by NCP in South Africa with installation beginning in Q3

Ore stockpile levels total 97,918 tonnes grading 2.11 g/t for 6,647 contained ounces at the end of the Quarter

#### **Example ongoing workstreams with % completion rates:**

Workstream	% Completed	Commentary
IT and Security	87	Fibre installation completed, security tower fabrication and installation completed, CCTV cameras installation planned in July 2022
Grinding and Gravity Circuit	80	80% of the mill components received on site with construction commencing Q3
Crushing Circuit	80	Manufacturing 100% completed , delivery has occurred with installation in April 22
Bulk Water Supply	100	Trench excavations completed, 10KM pipe installation completed, WTP manufacturing started, Water Tanks delivered to site from Dar Es Salam







# SHANTA GOLD

#### **EXPLORATION DRILLING AT WEST KENYA**

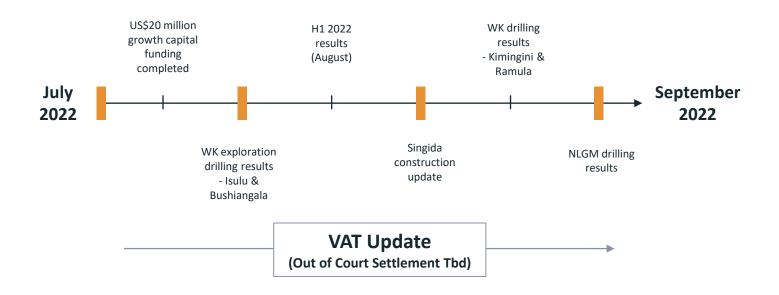
**Exploration and infill drilling ongoing at West Kenya with encouraging results** 

- 378,000 oz grading 11.7 g/t were converted to Indicated Resources in late March 2022
- Phase 2 of the ongoing diamond drilling campaign continues which amounts to 65-75,000 m of planned drilling and is due to be completed in Q4 2022
- Visible gold identified in all 5 diamond drill holes at Ramula
- Commencement of the West Kenya Project Feasibility Study workstream began in April 2022



#### **VALUE CATALYSTS**

#### Share price catalysts are expected over the next 3 months





# A&Q

#### **EMAIL**

Investors: investorrelations@shantagoldltd.com
Employment: jobs@shantagold.com
General enquiries: info@shantagold.com

#### **TANZANIA REGISTERED OFFICE**

#### Address

Shanta Mining Co. Ltd 202, 2nd Floor, Renaissance Plaza, Plot No. 498, Haile Selassie Road, Masaki P.O. Box 79408 Dar es Salaam Tanzania

#### **Contact numbers**

Tel: +255 22 2925148-50 Fax: +255 22 2925151 Email: mining@shantagold.com www.shantagold.com

#### **GUERNSEY REGISTERED OFFICE**

#### **Registered Address**

11 New Street St Peter Port Guernsey GY1 2PF

#### **Mailing Address**

PO Box 91 11 New Street St Peter Port Guernsey GY1 3EG

#### **Contact numbers**

Tel: +44 (0) 1481 732 153 Fax: +44 (0) 1481 712 167



